

2021

Seminars

Information days

Webinars

Support days



Editorial	
Seminar descriptions)
Training packages 57 Our lecturers 58 - 60 General information 61 DYNAmore GmbH 62 - 64 Directions 65 Imprint 65 DYNAmore on the web 66 Your theses 68 Your strong LS-DYNA partner 68 Registration form 69 Order form 70 LS-DYNA Conferences 71	

Seminar descriptions

Introduction

Introduction to LS-DYNA
Introduction to LS-PrePost
Introduction to Nonlinear Implicit Analyses in LS-DYNA9
Introduction to Simulation Technology 10
Introduction to Isogeometric Analysis with LS-DYNA 10
Info: New Features in LS-DYNA and LS-OPT 11
Info: Cloud Solutions for LS-DYNA

Basics/Theory

Element Types and Nonlinear Aspects 12	
User Interfaces in LS-DYNA 12	

Crash/Short-Term Dynamics

Crashsimulation mit LS-DYNA	14
Einführung in die Kontaktdefinitionen mit LS-DYNA	15
Kontaktmodellierung in LS-DYNA	15
Verbindungstechnik für die Crashberechnung mit LS-DYNA	16
Versagen faserverstärkter Polymerbauteile	16
Info: Simulation von Falltests mit LS-DYNA	17


Passive Safety

Metal Forming/Process Simulation

Metal Forming with LS-DYNA
Applied Forming Simulation with eta/Dynaform
Hot Forming with LS-DYNA
Introduction to Welding Simulation with LS-DYNA 24
Introduction to Sheet Metal Forming with OpenForm
Introduction to Draping Simulation with LS-DYNA 25
Info: Welding/Heat Treatment with DynaWeld and LS-DYNA . 25
Info: Forming Trends in LS-DYNA and eta/Dynaform

Materials

Material Modeling for Metals	28
Damage and Failure Modeling	28
Advanced Damage Modeling: Orthotropic Materials	29
Parameter Identification with LS-OPT	30
Modeling Polymers and Elastomers in LS-DYNA	30
Simulation of Short Fiber Reinforced Polymers	32
Simulation of Continuous Fiber Reinforced Polymers	32
Concrete and Geomaterial Modeling with LS-DYNA	34
Simulation of Thermoplastics	34
User Materials in LS-DYNA	35
Info: Composite Analysis with LS-DYNA	35
Info: Material Characterizations/Measurement Technology	36
Info: Simulation of Plastics with LS-DYNA	36



Implicit

Implicit Analysis with LS-DYNA	38
NVH, Frequency Domain Analysis and Fatigue with LS-DYNA	38
From Explicit to Implicit Simulation Models in LS-DYNA	39

Particle Methods

Smoothed Particle Hydrodynamics (SPH) in LS-DYNA
SPG Method for Manufacturing and Material-Failure Analysis 40
Introduction to EFG 41
Discrete Element Method (DEM) in LS-DYNA

Multiphysics

ALE und Fluid-Struktur-Interaktion	42
ICFD - Incompressible Fluid Solver in LS-DYNA	42
CESE - Compressible Fluid Solver in LS-DYNA	43
Resistive Heating and Battery Modeling	43
Electromagnetism in LS-DYNA	44
Info: Multiphysics	44

High Energy Events

Methods for Simulating Short Duration Events
Blast Modeling with LS-DYNA 45
Penetration Modeling with LS-DYNA 46
Explosives Modeling for Engineers 46

Optimization

LS-OPT - Optimization and Robustness	47
Basics of Industrial Structure Optimization	48
Structural Optimization with GENESIS	48
Info: Optimization, DOE Studies and Robustness	49
Info: Optimization with ANSA, LS-OPT and META	49
Dra and Destangessing	

Pre- and Postprocessing

Introduction to PRIMER for LS-DYNA	50
ANSA/LS-OPT/META	50

Support

Supportday:	LS-DYNA	51
Supportday:	Occupant Safety	51

SDM Simulation Data Management

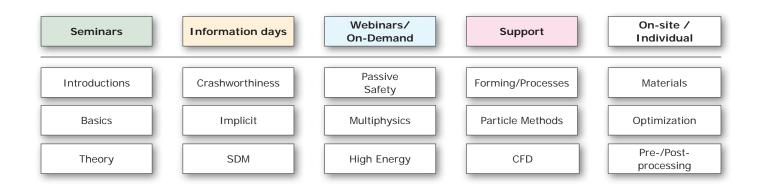
Introduction to SDM and Process Management with LoCo	53
Info: Process Automation and SDM	54
Introduction to the New Product Generation SCALE.sdm	54

CFD Computational Fluid Dynamics

Basic Training STAR-CCM+	55
Batterie Simulation in STAR-CCM+	55
Multiphase Flow in STAR-CCM+	56
Fluid Structure-Interaction in STAR-CCM+	56

Info = free of charge information day





Dear Users,

A very special year that has presented us all with new challenges is now coming to an end. Due to the restrictions on-site seminars could only be held in the first months of the year 2020. Thereafter we were able to offer most topics online as webinars or on-demand video seminars. As long on-site seminars are not possible, we will continue to offer and expand our online courses in 2021 and try to cover as many topics as possible. For this purpose, we have developed three formats in recent months: LS-DYNA Compact, DYNAmore Express and our on-demand video seminars.

The LS-DYNA Compact series of webinars are versions of our seminars optimized for online training. In one or more sessions of usually two hours, the seminar content is discussed in a clear and concise manner. We will continue to offer these webinars until on-site seminars are possible again without restrictions. For more information about our LS-DYNA Compact Webinars, please refer to pages 6-7.

With the DYNAmore Express Webinar series we would like to provide updates on current trends and developments. This free service has been very well appreciated by LS-DYNA users and we plan to offer more dates in 2021. Since these dates can come at relatively short notice, we post them in our newsletter, the DYNAmore Infomail and on our website at www.dynamore.de. There you will also be able to register for our newsletter.

Another available offer is our on-demand video seminars. These are recordings of on-site seminars or webinars of the LS-DYNA Compact series, which can be streamed at any time. So far there are two courses of recordings of on-site seminars: "Introduction to LS-DYNA" and "Crashworthiness with LS-DYNA" with Paul Du Bois as well as the recordings of the webinars "Modeling Metallic Materials", "LS-OPT Optimization", LS-OPT Robustness and "Introduction to LS-DYNA". The recordings are separated into several chapters so that the seminar can be viewed at your own pace. You will also find more information about this on our website or in this brochure on pages 6-7.

Even though we are pleased that our online offerings are so well received, we look forward to welcoming you again personally at one of our seminars.

Our highlight for fall 2021 is the 13th European LS-DYNA Conference. We are happy to invite all LS-DYNA users to the Congress Centrum UIm (CCU) from October 5-6. In addition to numerous high-class technical presentations and an attractive supporting program, there will be numerous accompanying seminars in UIm and Stuttgart in the week leading up to and after the event. More information can be found on page 71.

Whether online or in person, we look forward to seeing you again.

See you soon and best regards

M. Sehl.

Dr.-Ing. Maik Schenke

Your contact partner for any questions:

Organization



Tel. +49 (0)711 - 45 96 00 - 0 seminar@dynamore.de

Course Advisor



Dr.-Ing. Maik Schenke Tel. +49 (0)711 - 45 96 00 - 22 maik.schenke@dynamore.de



On-site seminars and information days	Jan.	Feb.	March	April	May	June	July
INTRODUCTION							
Introduction to LS-DYNA (Location Stuttgart)		2	23		4	8	
Introduction to LS-DYNA (other locations)	27 [∨]	1	16 ^{Tu} /16 ^Z		10 ^v	7	
Introduction to LS-PrePost Introduction to Nonlinear Implicit Analyses in LS-DYNA	12	1	15 ^z /22	16 [™]	3	7	
Introduction to Simulation Technology				16			
Introduction to Isogeometric Analysis with LS-DYNA				10			
Information day: New Features in LS-DYNA and LS-OPT			17 ^{ти}				
Information day: Cloud Solutions for LS-DYNA							16
BASICS/THEORY							
Element Types and Nonlinear Aspects		_					
User Interfaces in LS-DYNA CRASH/SHORT-TERM DYNAMICS		5					
Crashworthiness Simulation with LS-DYNA						14 ^G /21	
Introduction to Contact Definitions in LS-DYNA			30 ^v	26		14 / 2 1	
Contact Modeling in LS-DYNA			50	20			5
Joining Techniques for Crash Analysis with LS-DYNA			8				
Failure of Fiber Reinforced Polymer Components							
Information day: Simulation of Drop Tests with LS-DYNA							
PASSIVE SAFETY							
Introduction to Passive Safety Simulation with LS-DYNA			11				
CPM for Airbag Modeling LS-DYNA Dummy and Pedestrian Impactor Modeling		10	26				
Information day: Certification of Human Models (EuroNCAP TB024)		10					
METAL FORMING/PROCESS SIMULATION							
Metal Forming with LS-DYNA					17/18 ^v		
Applied Forming Simulation with eta/Dynaform	27						
Hot Forming with LS-DYNA	25		gain in Ma h the Covi	N ₁			
Introduction to Welding Simulation with LS-DYNA	Dr	obably a	gain in Ma n the Covi lation.	d-19		28	
Introduction to Sheet Metal Forming with OpenForm	PI I D	anding o	n the station. Ir online o lable to yo	116.			9
Introduction to Draping Simulation with LS-DYNA	dep	situ	ation.	ffer will			7
Information day: Welding and Heat Treatment with DynaWeld and LS-DYNA		then, ol	ar online o lable to yo	ou.	3		
Information day: Forming Trends in LS-DYNA and eta/Dynaform MATERIALS	Unti	he avai	lable to y				
Material Modeling for Metals		00 -			10 [™]	14	
Damage and Failure Modeling			22 ^{Tu}		10	17	
Advanced Damage Modeling: Orthotropic Materials						21	
Parameter Identification with LS-OPT						16	
Modeling Polymers and Elastomers in LS-DYNA				21			
Simulation of Short Fiber Reinforced Polymers				23	4 ^G	14 ^{Tu}	
Simulation of Continuous Fiber Reinforced Polymers				19	5 ^G	15 [™]	
Concrete and Geomaterial Modeling with LS-DYNA							1
Simulation of Thermoplastics User Materials in LS-DYNA							1
Information day: Composite Analysis with LS-DYNA				16			
Information day: Material Characterizations/Measurement Technology				10			19
Information day: Simulation of Plastics with LS-DYNA							17
IMPLICIT							
Implicit Analysis with LS-DYNA			11 ^v		19		
NVH, Frequency Domain Analysis and Fatigue with LS-DYNA							
From Explicit to Implicit Simulation Models in LS-DYNA						29	
PARTICLE METHODS	_	0.4					
Smoothed Particle Hydrodynamics (SPH) in LS-DYNA	_	24					1 ^v
SPG Method for Manufacturing and Material-Failure Analysis Discrete Element Method (DEM) in LS-DYNA							
MULTIPHYSICS							
ALE and Fluid-Structure-Interaction		22				29 ^v	
ICFD - Incompressible Fluid Solver in LS-DYNA				29			
CESE - Compressible Fluid Solver in LS-DYNA							
Resistive Heating and Battery Modeling							
Electromagnetism in LS-DYNA							
Information day: Multiphysics							
HIGH ENERGY EVENTS							
Methods for Simulating Short Duration Events							
Blast Modeling with LS-DYNA Penetration Modeling with LS-DYNA							
Explosives Modeling for Engineers							
OPTIMIZATION							
LS-OPT - Optimization and Robustness				13		22 ^v	
Basics of Industrial Structure Optimization					21		
Structural Optimization with GENESIS							26
Information day: Optimization, DOE Studies and Robustness							7
Information day: Optimization with ANSA, LS-OPT and META			10				
PRE- AND POSTPROCESSING							
Introduction to PRIMER for LS-DYNA							
ANSA/LS-OPT/META				27			
SUPPORT	15	10			7		2
Support day: LS-DYNA	15	19	19		7		2 23
Support day: Occupant Safety SDM SIMULATION DATA MANAGEMENT			19				25
Introduction to SDM and Process Management with LoCo						23	
Information day: Process Automation and SDM						10	

¹ = Euro per participant plus VAT

 U = UIm (D) G = Gothenburg (S) I = Ingolstadt (D) T = Traboch (A)



Aug.	Sept.	Oct.	Nov.	Dec.	Fee ¹	Page	On-site seminars and information days
							INTRODUCTION
	21	26	16 ¹	7	1,575	8	Introduction to LS-DYNA (Location Stuttgart)
	14 ^T /27 ^{Tu}	41/105		1 ^v	5.0.5		Introduction to LS-DYNA (other locations)
	13 [*] /20	1º/25		6 13	525 525	9 9	Introduction to LS-PrePost
				15	525	10	Introduction to Nonlinear Implicit Analyses in LS-DYNA Introduction to Simulation Technology
					525	10	Introduction to Isogeometric Analysis with LS-DYNA
					-	11	Information day: New Features in LS-DYNA and LS-OPT
					-	11	Information day: Cloud Solutions for LS-DYNA
		7 ⁰			525	12	BASICS/THEORY Element Types and Nonlinear Aspects
		,			525	12	User Interfaces in LS-DYNA
							CRASH/SHORT-TERM DYNAMICS
			30		2,400	14	Crashworthiness Simulation with LS-DYNA
					525 1,050	15 15	Introduction to Contact Definitions in LS-DYNA Contact Modeling in LS-DYNA
			23		1,050	16	Joining Techniques for Crash Analysis with LS-DYNA
					600	16	Failure of Fiber Reinforced Polymer Components
	20				-	17	Information day: Simulation of Drop Tests with LS-DYNA
		11			1,050	18	PASSIVE SAFETY
			24		525	18	Introduction to Passive Safety Simulation with LS-DYNA CPM for Airbag Modeling
			2.		525	20	LS-DYNA Dummy and Pedestrian Impactor Modeling
			24		-	20	Information day: Certification of Human Models (EuroNCAP TB024)
			10		1 575	22	METAL FORMING/PROCESS SIMULATION
			8		1,575 1,050	22 23	Metal Forming with LS-DYNA Applied Forming Simulation with eta/Dynaform
			0		1,050	23	Hot Forming with LS-DYNA
					525	24	Introduction to Welding Simulation with LS-DYNA
					525	24	Introduction to Sheet Metal Forming with OpenForm
					1,050	25 25	Introduction to Draping Simulation with LS-DYNA Information day: Welding and Heat Treatment with DynaWeld and LS-DYNA
					-	26	Information day: Forming Trends in LS-DYNA and eta/Dynaform
							MATERIALS
	15 ^v		15		1,050	28	Material Modeling for Metals
			18 22		1,050 525	28 29	Damage and Failure Modeling Advanced Damage Modeling: Orthotropic Materials
		12 ^v	17		525	30	Parameter Identification with LS-OPT
					1,200	30	Modeling Polymers and Elastomers in LS-DYNA
					525	32	Simulation of Short Fiber Reinforced Polymers
	30	19			1,050 1,200	32 34	Simulation of Continuous Fiber Reinforced Polymers
	30				525	34	Concrete and Geomaterial Modeling with LS-DYNA Simulation of Thermoplastics
		22			300	35	User Materials in LS-DYNA
					-	35	Information day: Composite Analysis with LS-DYNA
					-	36 36	Information day: Material Characterizations/Measurement Technology Information day: Simulation of Plastics with LS-DYNA
					-	30	IMPLICIT
	27		15 ^v		1,050	38	Implicit Analysis with LS-DYNA
		7 ^u			600	38	NVH, Frequency Domain Analysis and Fatigue with LS-DYNA
					1,050	39	From Explicit to Implicit Simulation Models in LS-DYNA PARTICLE METHODS
					1,200	40	Smoothed Particle Hydrodynamics (SPH) in LS-DYNA
		4 ^U			600	40	SPG Method for Manufacturing and Material-Failure Analysis
	20				525	41	Discrete Element Method (DEM) in LS-DYNA
	21				1,200	42	MULTIPHYSICS ALE and Fluid-Structure-Interaction
	30				1,200	42	ICFD - Incompressible Fluid Solver in LS-DYNA
		18			525	43	CESE - Compressible Fluid Solver in LS-DYNA
		7 ⁰			600	43	Resistive Heating and Battery Modeling
		4 ⁰ 8			600	44	Electromagnetism in LS-DYNA Information day: Multiphysics
		0			_	44	HIGH ENERGY EVENTS
		7			1,200	45	Methods for Simulating Short Duration Events
		11			1,200	45	Blast Modeling with LS-DYNA
		13 4 ⁰			1,200 600	46 46	Penetration Modeling with LS-DYNA
		4			000	40	Explosives Modeling for Engineers OPTIMIZATION
	14		29 ^{Tu}		1,575	47	LS-OPT - Optimization and Robustness
					600	48	Basics of Industrial Structure Optimization
					1,050	48 49	Structural Optimization with GENESIS
					-	49	Information day: Optimization, DOE Studies and Robustness Information day: Optimization with ANSA, LS-OPT and META
							PRE- AND POSTPROCESSING
			29		525	50	Introduction to PRIMER for LS-DYNA
					1,050	50	ANSA/LS-OPT/META
	17	15	19	3	-	51	SUPPORT Support day: LS-DYNA
	.,	13	17	5	_	51	Support day: Occupant Safety
							SDM SIMULATION DATA MANAGEMENT
					1,050	53	Introduction to SDM and Process Management with LoCo
					-	54	Information day: Process Automation and SDM

 T_{U} = Turin (I) V = Versailles (F)

(I) Z = Zurich (CH)

Online registration: www.dynamore.de/en/seminars Registration form: page 69 General course information: page 61



OVERVIEW: ONLINE TRAINING

Compact webinars and on-demand video seminars	Jan.	Feb.	March	April	May	June	July	
LS-DYNA COMPACT WEBINARS								
Introduction to LS-DYNA	13		3/10⁵	28	26⁵	30		
Introduction to LS-PrePost	11		1	26	20	28		
Introduction to Isogeometric Analysis with LS-DYNA			1	20		20		
Element Types and Nonlinear Aspects		22						
User Interfaces in LS-DYNA		22	18					
			10	12				
Contact Modeling in LS-DYNA				12				
Joining Techniques for Crash Analysis with LS-DYNA						11		
CPM for Airbag Modeling						11		
Introduction to Passive Safety Simulation with LS-DYNA							1	
LS-DYNA Dummy- und FGS-Impaktormodellierung								
Introduction to Draping Simulation with LS-DYNA				27				
Applied Forming Simulation with eta/Dynaform							26	
Introduction to Welding Simulation with LS-DYNA								
Hot Forming with LS-DYNA								
Metal Forming with LS-DYNA							5	
Simulation of Fiber-reinforced Plastics	18							
Simulation of Thermoplastics	21							
Modeling Metallic Materials		8						
Damage and Failure		22						
Advanced Damage Modeling: Orthotropic Materials			8					
User Materials in LS-DYNA			31					
Modeling Polymers and Elastomers in LS-DYNA			51		3			
Implicit Analysis using LS-DYNA	25		25⁵		5			
NVH, Frequency Domain Analysis and Fatigue with LS-DYNA	25		20		10			
					10			
From Explicit to Implicit Simulation Models in LS-DYNA			45					
Introduction to SPG Method for Manufacturing and Material Failure Analysis			15			0.0		
Discrete Element Method (DEM) in LS-DYNA						23		
Introduction to EFG				29				
Electromagnetism in LS-DYNA			22					
Resistive Heating and Battery Modeling			24					
ALE and Fluid-Structure-Interaction					19 ⁵			
CESE Compressible Fluid Solver in LS-DYNA					17			
ICFD Incompressible Fluid Solver in LS-DYNA							19	
ANSA/LS-OPT/META								
LS-OPT Optimization				85			12	
LS-OPT Robustness				9 ⁵			13	
Basics of Industrial Structure Optimization							15	
Introduction to PRIMER for LS-DYNA					4			
Introduction to the New Product Generation SCALE.sdm			2/5					
Introduction to SDM and Process Management with LoCo			29					
Basic Training STAR-CCM+		15	27					
Battery Simulation in STAR-CCM+		10	16					
Multiphase Flow in STAR-CCM+			9					
			2					
Fluid-Structure-Interaction in STAR-CCM+			2					
ON-DEMAND VIDEO SEMINARS			Dortisiant	on is an	uble -+ -	v time -		
Introduction to LS-DYNA				on is pos				
Crashworthiness Simulation with LS-DYNA				on is pos				
Modeling Metallic Materials				on is pos				
LS-OPT Optimization				on is pos				
LS-OPT Robustness			Participat	on is pos	sible at ar	y time		
WEBINARS FROM DYNAMORE NORDIC								
Introduction to ICFD Solver			9					
Introduction to LS-DYNA		2	2	13	4			

DYNAMORE ONLINE TRAINING OFFER

In 2020, we significantly expanded our online offering and now have three different formats: the webinar series LS-DYNA Compact, the free webinars of the DYNAmore Express series as well as selected seminars as on-demand video seminars. Please note that until the Corona situation normalizes, we are offering online seminars only. As soon as on-site seminars are possible again, we look forward to welcoming you back in person.



ON-DEMAND VIDEO SEMINARS

With our convenient on-demand video seminars, you can attend our courses on your own computer and on your own schedule. The seminars are video recordings of the on-site seminars or the compact webinars and correspond exactly to these in terms of content and scope. Registration is handled in the same way as for a conventional seminar via our website at www.dynamore.de/en/seminars. Currently available ondemand video seminars:

- Introduction to LS-DYNA
- (www.dynamore.de/en/c2101-vs) Crashworthiness Simulation with LS-DYNA (www.dynamore.de/en/c2102-vs)
- Modeling Metallic Materials 11 (www.dynamore.de/en/c2103-vs)
- LS-OPT Optimization
- (www.dynamore.de/en/c2104-vs) LS-OPT Robustness
 - (www.dynamore.de/en/c2105-vs)



Aug.	Sept.	Oct.	Nov.	Dec.	Fee ³	Page	Compact webinars and on-demand video seminars
							LS-DYNA COMPACT WEBINARS
	29			15	600	8	Introduction to LS-DYNA
	27			13	400	9	Introduction to LS-PrePost
	23				400	10	Introduction to Isogeometric Analysis with LS-DYNA
					600	12	Element Types and Nonlinear Aspects
	17				200	12	User Interfaces in LS-DYNA
			8		400	15	Contact Modeling in LS-DYNA
			15		400	16	Joining Techniques for Crash Analysis with LS-DYNA
					200	18	CPM for Airbag Modeling
					400	18	Introduction to Passive Safety Simulation with LS-DYNA
		14			400	20	LS-DYNA Dummy- und FGS-Impaktormodellierung
			25		400	25	Introduction to Draping Simulation with LS-DYNA
					400	23	Applied Forming Simulation with eta/Dynaform
		12			400	24	Introduction to Welding Simulation with LS-DYNA
		25			400	23	Hot Forming with LS-DYNA
					600	22	Metal Forming with LS-DYNA
			17		600	32	Simulation of Fiber-reinforced Plastics
	13				400	34	Simulation of Thermoplastics
		18			400	28	Modeling Metallic Materials
			11		400	28	Damage and Failure
		00		6	400	29	Advanced Damage Modeling: Orthotropic Materials
		20	05		200	35	User Materials in LS-DYNA
		00	25		400	30	Modeling Polymers and Elastomers in LS-DYNA
		28			400	38	Implicit Analysis using LS-DYNA
			23		400 400	38 39	NVH, Frequency Domain Analysis and Fatigue with LS-DYNA
			23		400	39 40	From Explicit to Implicit Simulation Models in LS-DYNA
					400	40	Introduction to SPG Method for Manufacturing and Material Failure Analysis Discrete Element Method (DEM) in LS-DYNA
			29		400	41	Introduction to EFG
			27		400	41	Electromagnetism in LS-DYNA
					200	43	Resistive Heating and Battery Modeling
					600	42	ALE and Fluid-Structure-Interaction
					400	43	CESE Compressible Fluid Solver in LS-DYNA
					600	42	ICFD Incompressible Fluid Solver in LS-DYNA
		21			400	50	ANSA/LS-OPT/META
					200	47	LS-OPT Optimization
					200	47	LS-OPT Robustness
					400	48	Basics of Industrial Structure Optimization
					400	50	Introduction to PRIMER for LS-DYNA
					-	54	Introduction to the New Product Generation SCALE.sdm
				6	400	53	Introduction to SDM and Process Management with LoCo
					1,170	55	Basic Training STAR-CCM+
					780	55	Battery Simulation in STAR-CCM+
					1,170	56	Multiphase Flow in STAR-CCM+
					780	56	Fluid-Structure-Interaction in STAR-CCM+
							ON-DEMAND VIDEO SEMINARS
					1,575	8	Introduction to LS-DYNA
					2,400	14	Crashworthiness Simulation with LS-DYNA
					1,050	28	Modeling Metallic Materials
					1,050	47	LS-OPT Optimization
					525	47	LS-OPT Robustness
							WEBINARS FROM DYNAMORE NORDIC
					4,0004)	42	Introduction to ICFD Solver
					12,0004)	8	Introduction to LS-DYNA

 3 = Euro per participant plus VAT

⁴ = SEK per participant plus VAT

⁵ = Language: French

Online registration: www.dynamore.de/en/seminars Registration form: page 69 General course information: page 61



LS-DYNA COMPACT

Single- or multi-part webinars that compactly cover the content of a on-site seminar.

Duration:~2 hours per unitDates:regularlyFee:200 Euro plus VAT
per unit/day

seminars

www.dynamore.de/en/

Booking:

DYNAMORE EXPRESS

Free webinars of about one hour on current topics. We inform about dates at short notice with the DYNAmore Infomail.

Duration:	~1 hour
Dates:	regularly
Fee:	free of charge
Booking:	www.dynamore.de/en/seminars

Youtube:	https://bit.ly/3bqPb2A
	(Playlist DYNAmore Express)



Tvp: Seminar Duration: 3 days Fee: 1,575 Euro (525 Euro per day, can be booked separately) Lecturers: Dr. Filipe Andrade, Pierre Glay, Dr. Tobias Graf, Dr. Martin Helbig, Dr. Nils Karajan, Julien Lacambre, Dr. Steffen Mattern, Dr. Maik Schenke. all DYNAmore Dates: 27 January V) 02 February 16 March ^z 16 March Tu)*

- 23 March
- 04 May
- 10 May ^{v)}
- 08 June
- 14 September T)
- 21 September
- 27 September Tu)
- 26 October
- 16 November ^{I)}
- 01 December $^{\rm V)}$
- 07 December

²⁾ Zurich, Switzerland ^{Tu)} Turin, Italy ^{T)} Traboch, Austria ^{V)} Versailles, France

* Two-day course - only basics

Online booking:
www.dynamore.de/en/
c211
Compact webinar:
www.dynamore.de/en/
c211_com



ALSO AVAILABLE

YNA

8

INTRODUCTION TO LS-DYNA

Basics (days 1 and 2)

The introductory seminar gives a quick, comprehensive introduction to the application of LS-DYNA and is recommended for simulation engineers who want to use LS-DYNA as a finite element code to simulate general nonlinear problems. Prior knowledge is not required.

The main application areas of LS-DYNA are crash simulations, metalforming simulations and the simulation of impact problems and other strongly nonlinear tasks. LS-DYNA can also be used to successfully solve complex nonlinear static problems in cases where implicit solution methods cannot be applied due to convergence problems. The seminar participant works on exercise examples independently to help him/her understand the application of LS-DYNA.

Content

- What kind of problems can be solved using LS-DYNA?
- What is the difference between implicit and explicit time integration and how are both methods used in LS-DYNA?
- How is a simulation started in LS-DYNA?
 - What element types are available?
- How are the various contact definitions implemented?
- How are crash simulations and other dynamic calculations executed?
 - How can quasi-static problems be handled?
 - What input/output data is available and what does it contain?
- How can results be analyzed and compared?

We strongly recommend LS-DYNA novices to attend this seminar. Additionally we recommend the attendance of the seminar "Introduction to LS-PrePost".

Further Topics (day 3)

To carry out realistic FE simulations, appropriate constitutive models need to be selected with the requirement of an identification of the involved material parameters to reproduce the properties of the materials used. In this regard, there is often a possibility to simplify the overall model if certain areas can be modeled either as rigid bodies or with the aid of discrete elements. Moreover, several components are often joined with connectors which also need to be modeled appropriately, to accurately predict the behavior of the overall system.

The aim of this seminar is to facilitate the novice's first steps in material modeling. Following this, the most common constitutive models for typical applications are presented such as crash, drop, and impact simulations. A wide range of the material properties of simulation models are explained in detail using simple examples, and thus enabling associated engineering problems to be dealt with competently and quickly. If required, basic material theory can also be discussed. Additionally, the course participants learn how to define rigid bodies and discrete elements in LS-DYNA and what they need to bear in mind when doing so.

Finally, modeling techniques for the most common types of connectors such as spot-welds and bolt connections are shown to demonstrate how they can be represented in a finite element model using LS-DYNA.

Content

- Presentation of the most common material models for metals, foams, elastomers and polymers
- Composition of a material card for a steel material on the basis of test data
- Modeling rigid bodies with LS-DYNA
- Definition of discrete elements and discussion of corresponding material models
- Modeling techniques for common connectors such as spot-welds, adhesive joins, bolt connections, etc.
- Consolidation of learned knowledge using simple exercise examples
- Tips and guidelines regarding the definition of material cards

To attend the module "Further Topics", we recommend prior attendance at the module "Basics".

Courtesy of Honda R&D Americas Inc

INTRODUCTION TO LS-PREPOST

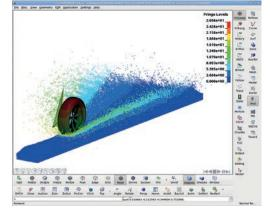
LS-PrePost is the pre- and postprocessor of LST LLC which can be used to generate or modify LS-DYNA models as well as to visualize the results of finite element analyses that were carried out with LS-DYNA. In particular, LS-DYNA input decks can be loaded into LS-PrePost to edit the keywords cards using the graphical user interface. Over the past years, the capabilities of LS-PrePost have been constantly advanced to account for the latest developments in LS-DYNA. This holds especially for the pre-processing where many new features have been added.

The goal of this one day seminar is to demonstrate the application of LS-PrePost and to explain its practical usage. Attendees will learn how to use the functionality of the graphical user interface with a focus on typical applications.

Content

Preprocessing

- Basic pre-processing operations in LS-PrePost н.
- Visualizing and editing LS-DYNA input decks
- Working with include structures in the model н.
- Simple meshing features
- Editing and correction of existing FE meshes .
- . Checking the quality of the mesh
- н. Definition of contacts, element types and materials
- Prescribing boundary conditions
- Definition, assignment and visualization of . load curves



Postprocessing

- Handling different LS-DYNA output files
- Plot and modification of curves (summation, scaling, filtering)
- Printing and preparing results for presentations
- Color plots of physical quantities on the model (fringe plots)
- Vector plots, cross sections of the model, etc.

- Тур: Seminar Duration:
- 1 day
- Fee:
- 525 Euro
- Lecturer: Silvia Mandel,
- Pierre Glay,
- both DYNAmore
- Dates:
- 12 January
- 01 February
- 15 March ^z
- 22 March
- 03 May
- 07 June
- 13 September T) 20 September
- 01 October V
- 25 October
- 06 December

^{Z)} Zurich, Switzerland ^{T)} Traboch, Austria v) Versailles, France

Online booking: www.dynamore.de/de c212 Compact webinar: www.dynamore.de/en/ c212-com



ALSO AVAILABLE IN FRENCH

INTRODUCTION TO NONLINEAR IMPLICIT ANALYSES IN LS-DYNA

The implicit solver of LS-DYNA is well suited to handle many challenging applications, thereby coping with large deformations, difficult contact situation and material nonlinearities. With respect to the latter, there are many advanced material models available that are suitable for both explicit and implicit analysis. Moreover, the scalability on many CPU cores is very good, which allows for the treatment of large scale problems.

The goal of this one-day seminar is to present a brief, practical introduction to the implicit capabilities in LS-DYNA with a focus on nonlinear structural analysis. The course is suited for users with some previous experience from using LS-DYNA, or for experienced users of other implicit FE-programs.



Content

- Introduction and when to use the implicit н. solver
- Differences to explicit time integration
- Switching between implicit and explicit integration
- Material models and elements suitable for implicit analysis
- Loads, boundary conditions and constraints
- Contact definitions
- Further tips and tricks н.
- Implicit Non-linear static analyses and dynamics
- Troubleshooting convergence problems
- ×. Output format and output files
- Selected workshop examples

We strongly recommend LS-DYNA novices prior attendance of the seminar "Introduction to LS-DYNA". Beginners of numerical simulation we additionally recommend the attendance of the seminar "Introduction to LS-PrePost".

Duration: 1 day Fee: 525 Euro Lecturers Dr. Maik Schenke,

- Dr. Christoph Schmied, both DYNAmore
- Dates
- 16 April Tu)

Тур:

Seminar

13 December

Tu) Turin, Italy

Online booking: www.dynamore.de/en/ c213



INTRODUCTION TO SIMULATION TECHNOLOGY

Typ: Seminar Duration: 1 day Fee: 525 Euro Lecturers: Dr. Maik Schenke, DYNAmore Date: 16 April

Online booking: www.dynamore.de/en/ c214




Nowadays, computer simulations gain more and more importance during product development and research. However, they require a fundamental background in physics, mathematics and numerics acquired over years of education by a simulation specialist.

This course gives an overview and insight into computer simulations especially focusing on nonsimulation specialists, such as design and test engineers as well as project managers, who are in contact with computer simulations in their daily work or just want to be informed on this matter. In this regard, the seminar provides a glimpse into the theoretical background and simulation work flow on the one hand and also points out potential pit falls when dealing with computer simulations on the other hand. The complex matter of simulation technology is presented in a rather illustrative manner for accessibility, however, it does not lack the necessary technical background when needed. Moreover, throughout the course, practical exercises will help the participants to assimilate the theoretical content and adopt the mind-set of simulation specialist.

Contents

- Application examples and benefits
- Real-world idealization within a simulation model
- Finite-Element Method (FEM)
- Time-advancing schemes
- Material modeling
- Contact handling
- Joining techniques
- Simulation work flow (incl. practical exercises)



INTRODUCTION TO ISOGEOMETRIC ANALYSIS WITH LS-DYNA

Typ: Webinar Duration: 1 day Fee: 200 Euro Lecturers: Dr. Stefan Hartmann, DYNAmore Dates: 01 March 23 September

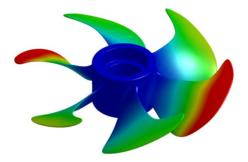
Compact webinar: www.dynamore.de/en/ c213-com



Isogeometric Analysis (IGA) is a finite element technology in which the geometry description (i.e. shape functions) used in computer-aided design (CAD) is used in the numerical analysis. Besides the potential to better integrate the CAD-models with the subsequent finite element analysis (FEA), the use of higher order shape functions, i.e. nonuniform rational B-splines (NURBS) may yield better results while having the possibility of using larger element sizes. Furthermore, the use of the IGA technology helps reducing the discretization error that may result form the re-parameterization of the CAD design.

This one day class provides an introduction into Isogeometric Analysis (IGA) with Non-Uniform Rational B-Splines (NURBS) in LS-DYNA. Some theoretical background about IGA and NURBS will be presented before exploring the current capabilities in LS-DYNA. Starting with a CAD-file the setup of a suitable model using LS-PrePost will be demonstrated. The class will deal with shells and solids with the main focus on shells. Contents

- Introduction and Motivation
- Theoretical background
- NURBS surfaces
- NURBS-based shell formulations
- Application of boundary conditions
- Joining of patches
- Model setup
- Post-Processing
- Examples#
- NURBS-based solids in LS-DYNA
- Discussion and outlook





INFORMATION DAY: NEW FEATURES IN LS-DYNA AND LS-OPT

In the course of this information day, new developments in the multi-purpose computation program LS-DYNA and the associated optimization program LS-OPT will be presented. The purpose of this event is, on the one hand, to inform existing users about new developments, and, on the other hand, to provide interested parties who are already experienced with other software products a summary of the possibilities offered by LS-DYNA and LS-OPT.

LS-DYNA is one of the world's leading finite element software systems and is ideally suited for computer simulation of highly nonlinear physical problems in industry and research. Typical applications include crash simulation, metal forming, impact and drop tests, detonations, impact, penetration, fluidstructure interaction, as well as thermomechanical and electro-magnetically coupled problems.

In addition to explicit and implicit time integration and classical FEM, many particle methods such as EFG, SPH, SPG and DEM as well as isogeometric methods are also available. Moreover, the "One Code Strategy" allows many features to be easily interlinked, which means that a simulation can often effectively cover the overall process chain.

LS-OPT, on the other hand, is LST LLC's independent optimization program. It is ideally suited for the solution of highly nonlinear optimization problems and is thus best utilized for applications in conjunction with LS-DYNA. However, LS-OPT can be combined with any other software package. Thus, multidisciplinary problems can be solved.




Bild mit freundlicher Genehmigung: Joyson Safety Systems Aschaffenburg GmbH

Typ: Information day Duration: 1/2 day Fee: free of charge

Date: 17 March ^{Tu)}

Tu) Turin, Italy

Online booking: www.dynamore.de/en/ c216



■ INFORMATION DAY: CLOUD SOLUTIONS FOR LS-DYNA

The idea of cloud technology is becoming more and more popular in the IT world. Due to the efficient usage of available hardware resources, the IT investments can be reduced significantly. The efficient use of the soft- and hardware resources leads to a high cost saving potential for the whole IT budget in both large and small enterprises.



At the information day the possibilities of using cloud technology will be presented. Furthermore requirements related to the usage of LS-DYNA and related products on such platforms will be discussed.

Content

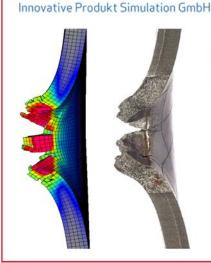
- Introduction to cloud technology
- Services related to grid framework
- How to use LS-DYNA on a grid system
- How to achieve a good performance
- Data integrity

Typ: Information day Duration: 1/2 day Fee: free of charge Date: 16 July

Online booking: www.dynamore.de/en/ c217

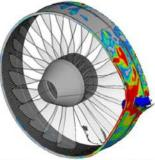
INPROSIM

YOUR COMPETENT PARTNER IN SIMULATION



INPROSIM offers FEM calculation and CAE simulation in crash and short-term dynamics for a successful product development for the protection of men and goods

- Crash
- Automotive
- Interior / Head impact
- Engines / Turbo-machines
- Matching / Validation of test
- Transfer of Material Properties
- Mechanical and Plant Engineering
- Statically loaded systems / Structures
- Consumer goods, Packaging / Shock and drop tests



www.inprosim.de

Typ: Seminar Duration: 1 day Fee: 525 Euro Lecturers: Dr. André Haufe, DYNAmore; Prof. Dr. Karl Schweizerhof, DYNAmore/KIT Date: 7 October ⁽¹⁾

^{U)} Ulm, Germany

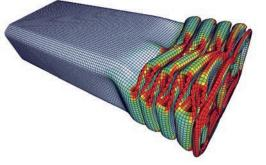
Online booking: www.dynamore.de/en/ c218 Compact webinar: www.dynamore.de/en/ c2175



This seminar is a collection of different topics on nonlinear aspects with respect to LS-DYNA. Emphasis is directed towards element technology and the various specific elements implemented in LS-DYNA. In particular, the theoretical background as well as the corresponding practical usage will be discussed. Additionally, adaptive schemes for nonlinear problems will be presented.

ELEMENT TYPES AND NONLINEAR ASPECTS IN LS-DYNA

Since more and more implicit features are included in LS-DYNA, the seminar will also provide information on implicit solver technology for linear and nonlinear problems.



This class is intended for participants with preexisting knowledge in finite element technology and LS-DYNA who would like to learn more about various aspects of nonlinearities and their implementation in LS-DYNA and who are also interested in gaining better insight into the theoretical background. Content

- Element formulations implemented in LS-DYNA
- Application field and pros/cons of the different element types
- Theoretical background of various element formulations
- General aspects of nonlinear problems in finite element theory
- Solvers for implicit analyses with specific emphasis on LS-DYNA
- Various example problems using LS-DYNA

USER INTERFACES IN LS-DYNA

Typ: Seminar Duration: 1 day Fee: 525 Euro Lecturer: Dr. Tobias Erhart, DYNAmore Date: 5 February

Online booking: www.dynamore.de/en/ c219 Compact webinar: www.dynamore.de/en/ c2176

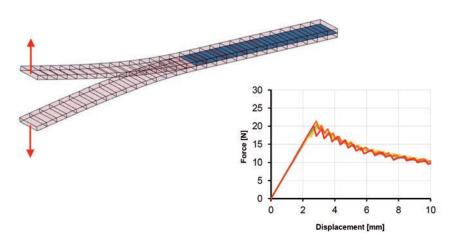


In addition to the possibility to implement custom material models in the program code, LS-DYNA provides the option to extend or modify the code in various areas by adding your own program routines. For example, user interfaces are available for element formulations, friction models, equation solvers, load application, and airbag sensors.

For this purpose, the user-developed routines are compiled and linked to the corresponding LS-DYNA object files. This seminar is designed for users in both industrial and academic research who intend to integrate their own routines in LS-DYNA and to share their implementation experience with a larger audience.

Content

- Overview of various user interfaces
- Download and overview of the LS-DYNA usermat package
- Explanation of the Makefile, compilation and Fortran files
- User interfaces: structure, subroutines, keyword input
- Discussion on various options and parameters
- Live demos







S-DYNAcloud

LS-DYNAcloud is an integrated simulation platform offered by DYNAmore. The simulation software LS-DYNA is provided on a high performance computing platform in cooperation with experienced hardware service providers. The platform can easily be accessed in a fast and cost-efficient manner.

More information can be found here: www.ls-dynacloud.de

RELIABLE. QUALIFIED. RESULT DRIVEN.

CASCATE's services include expert advice on complex problems in fluid mechanics, structural mechanics and fluid-structure interaction as well as first-class support for simulation solutions:

- · STAR-CCM+[®]
- Femap™
- Simcenter[™]
- OmniCAD

How can we help you?



www.cascate.de



CRASHWORTHINESS SIMULATION WITH LS-DYNA

Typ: Seminar Duration: 4 days Fee: 2,400 Euro Lecturers: Suri Bala, LST LLC; Paul Du Bois, Consultant Dates: 14 June [©] 21 June 30 November

^{G)} Gothenburg, Sweden

Online booking: www.dynamore.de/en/ c2110

This is an advanced course and applies to engineers who have experience in the application of explicit programs or basic knowledge in the field of dynamic and nonlinear calculation with implicit programs. The aim of the course is to show how to perform a crashworthiness simulation in the automobile industry using LS-DYNA, whereby the presented methods are transferable to other kinds of crashworthiness simulations (rail vehicles, components of vehicles, airplanes, vans, etc.). Each crashworthiness simulation is a compromise between profitability and accuracy. At the moment there are no guidelines for modeling and calculating crash. Therefore, the user needs to be aware of advantages and disadvantages of different kinds of modeling procedures depending on the purpose of the simulation. In particular, the aim of the course is to show how to perform an accurate and reliable crashworthiness simulation by thorough modeling and to further understand the procedure.

This course is designated for new employees in automotive development departments of car manufacturers and suppliers of the automobile industry as well as engineering companies and other users in related industrial sectors. The course instructor is an expert in crashworthiness simulation and is working for several car manufacturers using different FE-codes worldwide. He is also an excellent and popular teacher.

Content

- Introduction to crash simulation using LS-DYNA
 - Possibilities and technical limits
 - Accuracy and reliability problems
 - Current and future developments
- Modeling techniques for parts of car bodies
 - Timestep control
 - Mesh outlay, quality and convergence
 - Element quality
 - Flanges, weld spots, etc.
- Influence of the mass of components
- Contact definition for crash simulation
- Selection and description of suitable material models for steel materials
- Introduction to modeling techniques for foams and plastics
- Element formulation for shells and volume elements, hourglass stabilization
- Initialization of models, gravity and pretension
- Component models
- Quality control of FE models as well as analysis and evaluation of the results



■ VIDEO-SEMINAR: CRASHWORTHINESS SIMULATION WITH LS-DYNA

Typ: Video seminar Umfang: 15 Kapitel Fee: 2,400 Euro

- Lecturers: Paul Du Bois,
- Consultant Dates:
- at any time

Online booking: www.dynamore.de/en/ c2111



With this course we are expanding our range of services and offering a seminar online for the first time. This gives interested users the opportunity to follow the course on their own computers and at their own convenience. The 4-day seminar with Paul Du Bois was recorded as a video and divided into 15 chapters. The content of the course is therefore identical to that of the seminar in Stuttgart.

please register via our website as you would for a conventional seminar. After we have received your payment we will send you a link and a password with which you can view the course. We will send you the seminar documents by regular mail. Please note that for security reasons, each chapter of the course may only be completed once and the password loses its validity after 14 days.

We hope that the offer will appeal to you and look forward to many registrations. If you have any questions about this course, please do not hesitate to contact us.

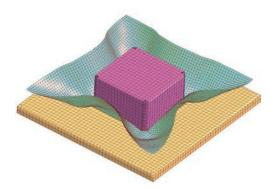


Courtesy of Volvo Car Corporation



INTRODUCTION TO CONTACT DEFINITIONS IN LS-DYNA

LS-DYNA offers extensive possibilities to model contact. In total there are more than 30 different contact types available and each type supports numerous special settings. While this generous selection guarantees extreme flexibility for the contact definition, it also requires a great deal of knowledge on the user's part.



Courtesy of Benteler SGL GmbH & Co. KG

The objective of this seminar is to provide the user with a summary of the possibilities and limits of the various contact formulations. In particular, the discussion focuses on the selection of a suitable contact type for the application in question. Furthermore, the effects of the various contact options on the simulation results are explained with examples.

Content

- Which contact types exist in LS-DYNA?
- When do I use which contact formulation?
- How do the various contact formulations differ – how can they be classified?
- Penalty vs. Constraint treatment
- Definition of a contact
- What is an "Automatic contact"?
- How does a single-surface contact work?
- How does a single-surface contact work
 What if a contact does not hold?
- Tied contacts
- Lied contacts
- Most recent contact options and current developments in LS-DYNA

Prior attendance of the seminar "Introduction to LS-DYNA" is recommended.

Тур:

Seminar Duration: 1 day

Fee:

525 Euro

Lecturers: Pierre Glay,

Dr. Tobias Graf,

Julien Lacambre, Dr. Maik Schenke,

all DYNAmore

Dates: 30 March ^{v)}

26 April

v) Versailles, France

Online booking: www.dynamore.de/en/ c2112



CONTACT MODELING IN LS-DYNA

In many simulated systems, the contact behavior between different components are an essential part of the process to be modelled. Driven by the increased demands for a wider range of applications of computer simulations, new numerical methods or multi-physical applications, the existing possibilities for contact description in LS-DYNA are constantly being developed further or have been supplemented by new methods.

As a result, over the years LS-DYNA has gained a vast amount of contact-treatment possibilities inside the simulation model. However, due to this variety, it becomes more and more difficult for the user to choose the suitable contact algorithm together with the suitable parameters.


In this seminar the theoretical background of the different contact formulations of LS-DYNA together with the possibilities and limitations of their application will be addressed in detail. This will enable the user to select the appropriate contact type for their application together with the appropriate control parameters.

The course is supported by numerous practical examples, which are intended to deepen the previously conveyed basics in a practical way.

Content

- Theoretical background on contact handling in computer simulations
- Overview on contact formulations in LS-DYNA
- Penalty-, constraint- and tied contacts
- Defining contacts in LS-DYNA
- Contact definitions for specific applications,
 e. g. forming, crash
- Troubleshooting guidelines

Compared to our course "Introduction to Contact Modeling", this seminar gives a deeper insight into contact modelling with LS-DYNA.



Typ: Seminar

Duration:

2 days

Fee:

- 1,050 Euro
- Lecturers:
- Pierre Glay,
- Dr. Tobias Graf, Dr. Maik Schenke,
- all DYNAmore
- Date:

05 July

Online booking: www.dynamore.de/en/ c2113 Compact webinar www.dynamore.de/en/ 214-com





JOINING TECHNIQUES FOR CRASH ANALYSIS WITH LS-DYNA

Тур: Seminar Duration: 2 days Fee: 1,050 Euro Lecturers: Dr. Markus Feucht, Daimler AG; Dr. Tobias Graf, Dr. André Haufe, Max Hübner, all DYNAmore Dates: 08 March 23 November

Online booking: www.dynamore.de/en/ c2114 Compact webinar: www.dynamore.de/en/ c215-com





Typ: Seminar Duration: 1 day Fee: 600 Euro Lecturers: e-Xstream staff member Date: on request

Online booking: www.dynamore.de/en/ c2115 In this seminar you will gain insight into the variety of ways to model and simulate component connections in LS-DYNA. The most frequently used connections, such as adhesive bonding, bolt fastening, welding, spot-weld adhesive bonding or riveting, each require a specific structural and material model for numerical simulation. For this reason, we will thoroughly discuss the load carrying action of the individual connections as well as their structural stability and demonstrate possible modeling approaches (in conjunction with flange models).

Currently used models will be discussed and the reliability of the obtained results wilspp d3plot& II be critically reviewed with particular emphasis on scenarios that include connection failure. Most recent LS-DYNA releases now include a large number of new features and improvements, especially for welded and bolted connections.

For example, the contact treatment of flanges has been expanded to enable a better assessment of the spot-weld forces at solid and beam elements. Further failure options have also been introduced. In addition, a new keyword is available to model bolted connections, which allows for a simplified definition of prestress. The seminar is designed for engineers with practical simulation experience who wish to broaden their knowledge in the field of connection simulations using LS-DYNA.

Content

- Spot-welds/rivets
 - Options to model spot-weldsDiscussion of element types and
 - formulations
 - Tied contacts, flange-flange contact
 - Material modeling of spot-welds

- Definition of damage and failure
- Analysis of spot-weld forces
- Prestressed and non-prestressed bolted connections
 - Options to model bolted connections
 - Contact formulations for bolts
 - Analysis of bolt forces
 - · KEYWORD: INITIAL_STRESS_SECTION for
- automated bolt prestressing Adhesive bonds
 - Types of adhesive bonds: assembly adhesives, structural adhesives
 - Modeling the adhesive joint
 - Element formulation for continuum elements
 - Special hourglass control
 - Application and use of cohesive elements
 - Connection by tied contacts
 - Established and new material models
 - Spot-weld adhesive bonding
- Verification and validation of connection technology models
- Spot-weld adhesive bonding



Courtesy of F. Burbulla (Dr. Ing. h.c. F. Porsche AG), A. Matzenmiller (Universität Kassel)

FAILURE OF FIBER REINFORCED POLYMER COMPONENTS IN CRASH ANALYSIS

Using the software DIGIMAT, anisotropic nonlinear material formulations can be calibrated in dependence upon strain rates and temperature. The micromechanical basis of this concept enables failure indicators to be defined directly at fiber or matrix level of the material, or allows to derive the failure criteria of a material individually from its microstructure with a definition on component level.

Thus, the DIGIMAT material characterization bridges the injection molding simulation, which predicts the position of fibers in a component, with the simulation of structures with LS-DYNA.

By coupling LS-DYNA with DIGIMAT, much more accurate results are obtained when predicting the failure of injection-molded polymer components.

The seminar discusses in detail the coupling of LS-DYNA with DIGIMAT for crash simulations involving glass fiber reinforced polymer components. The user receives an overview of the strategy of the concept.

At the beginning of the course, the required experimental data, the basics of material models as well as their calibration are discussed and failure indicators are defined. Explanations are then given about how to map fiber orientations and link the models to LS-DYNA. To consolidate the learned lessons, the content of the seminar is directly applied to practical examples.

In collaboration with










INFORMATION DAY: SIMULATION OF DROP TESTS WITH LS-DYNA

Many of the product checks include the testing of impact loading. Typically, the resistance of consumer goods is examined due to an impact after a free fall out of heights that represent their respective usage. Examples of such consumer goods are laptops, cell phones, drilling machines or beverage cartons or cans. Furthermore, the package industry shows a large interest in assuring good impact reliability during transport.

During this information day, the computational possibilities of LS-DYNA will be demonstrated in the context of impact and falling test simulations and application examples will be provided. Special



Courtesy of Electrolux Rothenburg GmbH

attention will be drawn on the modeling possibilities of LS-DYNA with regard to plastics and foam materials. The approaches for the identification of the associated material parameters will be also be illustrated.

Content

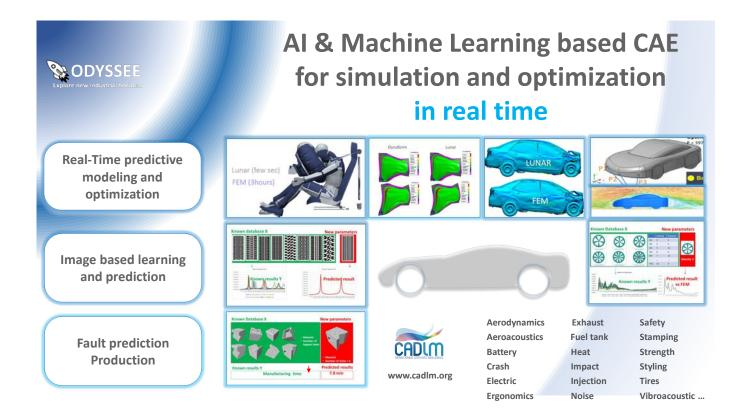
- Introduction
- Physics for the propagation of stress waves during the drop test
- Characteristics of plastics materials at sudden impact
- Recommendations for the contact formulation during drop tests
- Liquid filled containers
 - Modeling of the liquid, the structure as well as the boundary conditions
 - Methods for fluid-structure coupling in LS-DYNA (ALE, ICFD, SPH, Lagrange elements)
 - Interpretation of the results
- Possible applications and limitation for the simulation of drop tests
 - Validation with experimental results
- Examples
 - Analysis of drop tests of an electronic machine with and without packing
 - Impact of a liquid filled package

Typ: Information day Duration: 1/2 day Fee: free of charge Date: 20 September

Online booking: www.dynamore.de/en/ c2116

NA

17



Typ: Seminar Duration: 2 days Fee: 1,050 Euro Lecturers: Harsh Sharma, Fabian Koch, both DYNAmore Dates: 11 March 11 October

Online booking: www.dynamore.de/en/ c2117 Compact webinar: www.dynamore.de/en/ c216-com



Particularly due to the growing amount of relevant legislation and consumer tests as well as new technological developments, the field of occupant safety in vehicle technology has become more important and complex. The goal of this seminar is to present the most important features of LS-DYNA with respect to occupant safety simulations. Moreover, insights are provided on how to deal with the various components involved, such as airbags, seatbelts, crash-test dummies and seats. During this training, particular emphasis will be devoted to modeling methods for practical application.

The seminar will provide the basic knowledge needed to setup an LS-DYNA occupant safety simulation, including the positioning of the dummy



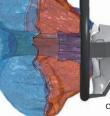
Courtesy of Daimler AG

CPM FOR AIRBAG MODELING

Airbags are one of the most important components for occupant safety in motor vehicles. Besides standard airbags for the driver and passenger, more and more different and specified variants such as curtain airbags and knee airbags have been applied recently. Every airbag has to be optimized especially for its particular application. Precise representation of the airbag's behavior regarding deployment and performance are necessary in order to achieve a high quality model of the occupant restraint system.

The one day course presents the fundamentals to build up a model for the simulation of airbags in LS-DYNA. After starting with the less complex uniform pressure (UP) approach, theoretical background and implementation of the newer corpuscular method (CPM) is introduced. The method is based on a particle approach and has become state-ofthe-art for all airbag applications due to its accuracy and numerical robustness and efficiency. Nowadays in occupant simulations with

LS-DYNA, every airbag is modeled using CPM.



Besides the description of *AIRBAG_ PARTICLE as well as the related keywords

regarding definition of the control volume, number of particles, definition of vents, gas model and belt routing with PRIMER, the definition of recommended contacts between the safety systems and the principle set up of airbag models. This seminar is mainly designed for beginners working in the field of occupant safety (especially dealing with side, frontal and rear impact). During the event, attendees will be given the opportunity to apply their acquired knowledge in practical exercises.

Content

■ INTRODUCTION TO PASSIVE SAFETY SIMULATION WITH LS-DYNA

- Overview of current impact load cases: side, frontal, rear crash
- Available dummy models in LS-DYNA and their validation methods
- Materials, elements and connections used for occupant safety simulations
- Overview of composition and usage of safety relevant vehicle components
- Focus on airbag models
 - Available model approaches in LS-DYNA
 - Airbag fabric material modelling
 - Dealing with existing airbag models
- Usage of dummies
- Positioning inside the vehicle
- Pre stresses in seat models
- Extraction of dummy model signals
- Overview injury criteria
- Usage of seat belts
 - Modeling seat belts, belt guides and pretensioner
 - Belt routing approaches
- Joining techniques and contact definitions
- Composition of an occupant safety model

properties, etc. further modeling aspects affecting the airbag's behavior are discussed. Stateof-the-art techniques as well as most recent implementations in LS-DYNA with their influence on the deployment behavior are presented.

Content

- Introduction to airbag modeling
 - Basics and modeling approaches
 - The uniform pressure (UP) method
 - Theoretical background
 - Keywords related to different UP-models
 - Wang-Nefske approach and hybrid gas generators
 - Jetting definition for UP airbag models
 - Merits and limits of UP modeling
- Corpuscular Method (CPM)
 - Theoretical background
 - Keywords and application of CPM
 - Influence of different parameters on the behavior of the airbag
 - Merits and limits of CPM modeling
- Definition and influence of a reference geometry
- Material definition using *MAT_FABRIC (nonlinearities, anisotropy, porosity and validation)
- Contact definition and folding simulation
- Model set-up
 - Modeling advices for CPM airbag models
 - Tank tests and airbag validation
 - Process chain for airbag modeling
 - Post processing of results
- Examples

Courtesy of Daimler AG



Duration: 1 day Fee: 525 Euro Lecturers: Dr. Steffer

Typ: Seminar

Dr. Steffen Mattern, Sebastian Stahlschmidt, both DYNAmore Dates: 26 March 24 November

Online booking: www.dynamore.de/en/ c2118 Compact webinar: www.dynamore.de/en/ c217.com





Advanced Simulation Software

Your ideas brought to life through the Oasys LS-DYNA Environment

PRIMER	Oasys LS-DYNA Environment	
	Developed specifically for LS-DYNA, the Oasys Suite is at the leading edge of pre and post-processing software.	
ls-dyna®	FE models available:	
	NEW IN 2021: Arup-Cellbond IIHS Shell v1.0. This model will use latest LS-DYNA techniques and will reflect the redesigning of the side impact barrier which is planned	
	for 2022.	
D3PLOT	Arup-Cellbond Barriers:	
	 Mobile Progressive Deformable Barrier NHTSA Side and Rear Shell Barriers 	
	Pedestrian Impactors:	
T/HIS	 Upper and Lower Legform Models Adult and Child Headform Models 	
	Webinars 2021:	
REPORTER	Look out for Oasys and LS-DYNA webinars on our website which will cover a range of introductory and advanced topics.	
		S
Linked in	www.linkedin.com/groups/4429580/	1
You Tube	www.youtube.com/c/OasysLtd	0 0



Typ: Seminar Duration: 1 day Fee: 525 Euro Lecturers: Alexander Gromer, Sebastian Stahlschmidt, both DYNAmore Date: 10 February

Online booking: www.dynamore.de/en/ c2119 Compact webinar: www.dynamore.de/en/ c2119



The aim of the seminar is to give participants an overview of how LS-DYNA crash test dummy models and pedestrian impactors can be implemented successfully in passive safety.

LS-DYNA DUMMY AND PEDESTRIAN IMPACTOR MODELING


The course is recommended for engineers interested in analyzing side, front or rear impacts or pedestrian safety. Other related problems, such as the behavior of seats under a dynamic loading of the dummies, are also discussed. To measure the loads affecting a pedestrian from a collision, a range of impactors have been developed which can be shot/projected at the front of the vehicle in various test configurations. Moreover, an overview of the available impactors is given.

All instructors have years of experience working on the development of FAT side impact dummy models, which are used throughout the world, and recently also on the FAT rear impact dummy model BioRID 2. These models have been developed in collaboration with the German automotive industry.

Content

- Dummy models available for LS-DYNA
- Differences between front impact dummy models from FTSS and LST LLC
- When should which model be used?
- FAT side impact dummy models
- FAT rear impact dummy model BioRID 2

- Limits of modeling dummies
- Positioning dummies in vehicles
- Modeling seat belts, belt deflectors and belt pre-tensioners
- Putting the seat belt on the dummy
- Characterization of the impactor model: head, hip and leg impactors (construction and materials used)
- Comparison of impactor models from different software manufacturers
- How to avoid problems when modeling soft foams



Courtesy of Deutsches Zentrum für Luft- und Raumfahrt DLR e.V.

Typ: Information day Duration: 1/2 day Fee: free of charge Date: on request

Online booking: www.dynamore.de/en/ c2121

INFORMATION DAY: CERTIFICATION OF HUMAN MODELS ACCORDING TO EURONCAP TB024

In the past years, more and more vehicles have been equipped with active bonnet hoods to improve the protection of pedestrians in the event of a collision. The bonnet hood is pyrotechnically erected after a pedestrian impact has been sensed in order to create additional deformation space between the bonnet hood and components in the engine compartment. In order to provide the best possible protection, the bonnet hood must be fully upright before contact with the pedestrian.

The contact time between pedestrian and hood is verified with the use of human models that represent the kinematics of pedestrians of different sizes. Since the 2018 EuroNCAP, there is a new certification process for the human models that are used in the simulation, in which the biofidelity of the models for four different generic vehicles has to be proven by a comparison with a given corridor. The certification process currently includes the AM50, from 2019 and it will be supplemented by the 6YO.

On the information day the certification process as well as the calculation possibilities of LS-DYNA in this process are shown.

Contents

- Introduction
- Presentation of the new certification process for human models according to EuroNCAP TB024
- Presentation of the generic vehicle models
 Evaluation Procedure with the EuroNCAP Template





Virtual product development - anytime and anywhere

Digital Engineering Center - Your Workplace in the Cloud



Microsoft Partner



Marketplace

GNS Systems GmbH Theodor-Heuss-Str. 5 38122 Braunschweig Germany

Heinz Köster Phone: +49 531 - 1 23 87 0 sales@gns-systems.de www.gns-systems.de

GNS Systems IT Services for Engineering





Тур: Seminar Duration: 3 days Fee: 1,575 Euro (525 Euro per day, can be booked separately) Lecturers: Pierre Glay, Dr. André Haufe, Dr. Bernd Hochholdinger, Matthias Merten, all DYNAmore Dates: 17 May 18 May V) 10 November V) Versailles, France

Online booking: www.dynamore.de/en/ c2122 Compact webinar: www.dynamore.de/en/ c218-com



ALSO AVAILABLE IN FRENCH

METAL FORMING WITH LS-DYNA

Basics (days 1 and 2)

This seminar covers the basics for the simulation of sheet metal forming processes with LS-DYNA and provides tips for daily practical use. Herein, the forming-specific settings and features in LS-DYNA will be addressed.

The course begins with a brief introduction to LS-DYNA and a detailed description of the necessary keywords, respective settings and best practice for forming simulations. In particular, the typical forming process steps will be reviewed and the respective simulation setup will be presented in detail. Furthermore, an overview of commonly used material models for forming simulations will be given and the procedure for the creation of two material cards with anisotropic material behavior will be discussed for shell and solid elements. Another focus lies on the critical examination and verification of the simulation results as well as the possibile ways to overcome potential problems with alternative approaches and methods. Short workshop examples are repeatedly conducted during the seminar to consolidate the acquired knowledge through practical application directly at the computer. LS-PrePost will be used to setup the forming simulations.

The goal of the seminar is to enable the user to select the correct settings and parameters for successful simulations of sheet metal forming processes with LS-DYNA. The seminar is aimed at both beginners and experienced users in the field of metal forming, who want to learn how to use LS-DYNA in the context of sheet metal forming or who want to deepen their existing knowledge.

Content

- Introduction to LS-DYNA
- Forming-specific settings and features
 - Basic control cards
 - Special control cards
- Adaptive Mesh Refinement:
 - Minimization of discretization errors
 Proper selection of the parameters
- Contact definitions for forming simulation
- Element types and their properties
- Overview of frequently used material models for sheet metal forming
- Description of material models MAT_036 and MAT_103



Courtesy of BMW Group

- Output Control in LS-DYNA
- Procedure for the simulation of multi-stage forming processes
- Basic control cards for LS-DYNA/Implicit
- Gravity simulation (implicit static or dynamic)
- Forming simulation
- Trimming simulation
- Springback simulation (implicit static)
- Simulation of post forming operations
- Analytical drawbeads



Courtesy of Ford Forschungszentrum Aachen GmbH

Advanced Forming Simulation (day 3)

On the third day, typical procedures for the setup of complex forming simulations are discussed and the creation of the respective input decks is shown with the functionality of LS-PrePost. Moreover, further contact settings are shown which enable the definition of a direction-dependent coefficient of friction as a function of contact pressure, relative velocity and temperature.

The training concludes with recommendations for the simulation setup of the individual process steps with a focus on common mistakes in creating the respective stages and the corresponding troubleshooting procedures.

Content

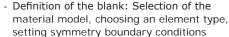
- Possible procedure for the simulation setup
- Parameterization of input decks and
- automatic positioning
- Advanced control card settings
- Advanced contact settings
- Recommendations for the individual process stages
- Advanced troubleshooting procedures
- Workshop to create parameterized input decks

APPLIED FORMING SIMULATION WITH ETA/DYNAFORM

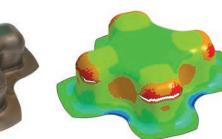
This seminar provides an introduction to the simulation of sheet-metal and hydroforming processes with eta/Dynaform and LS-DYNA. All steps required to set up a LS-DYNA forming simulation are covered. The eta/Dynaform program is a special preprocessor for simulation of forming processes with LS-DYNA. Moreover, the program LS-PrePost is presented for postprocessing purposes. The seminar is practice-oriented, with an emphasis on industrial applications. This seminar is suitable for users from the area of metal forming who wish to learn how to use eta/Dynaform and LS-DYNA to simulate sheet-metal forming processes or who wish to deepen existing knowledge.

Content

- Introduction to the simulation of sheet metal forming processes
- Introduction to the software eta/DynaformPreprocessing with eta/Dynaform
- Meshing of the tool geometry and the blank



- Definition of the tools: Selection of the contact formulation, defining friction
- Positioning of the tools
- Applying force- and displacement-boundary conditions on the tools
- Definition of draw beads
- Definition of adaptive meshing
- Determination of the sheared blanks
- Trimming of the sheet with eta/Dynaform
- Starting simulations and job control of the LS-DYNA runs
- Multi-stage process definition: Gravity loading analysis, binder closing, drawing simulation
- Forming limit diagram
- Postprocessing with LS-PrePost (thickness distributions, plastic strains, etc.)
- Application examples



Typ: Seminar Duration: 2 days Fee: 1,050 Euro Lecturers: Peter Vogel, DYNAmore Dates:

27 January 08 November

Online booking: www.dynamore.de/en/ c2123 Compact webinar: www.dynamore.de/en/ c219-com

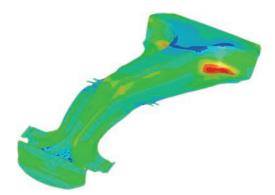


Courtesy of LKR - Leichtmetallkompetenzzentrum Ranshofen GmbH / AMAG Rolling GmbH

HOT FORMING WITH LS-DYNA

In this seminar, participants are taught the basics of thermal and thermomechanically coupled simulations using LS-DYNA. In addition, the definition and basic forms of heat transfer will be reviewed.

Due to its increasing relevance, special attention will be given to the application of thermal and coupled simulations of hot and cold forming processes. Among other things, the available material models will be described covering



Courtesy of ThyssenKrupp Steel Europe AG

plasticity, viscoplasticity, anisotropy, and structural transformation of steel. Besides the modeling methods of the main physical effects, a focus is placed on illustrating efficient modeling techniques that are adapted to the calculation task at hand.

Content

- Basics of thermal computations
- Linear and nonlinear simulations
- Heat transfer during contact
- Thermomechanical coupling in LS-DYNA
- Material models for coupled calculations
- Temperature-dependent elasticity,
- viscoplasticity and anisotropy
- Thermomechanically coupled forming simulation
- Incorporate microstructural transformations during hot forming
- Calculation of the cooling or warming of hot forming tools
- Special applications in process simulation
 Localized heat treatment of aluminum
 - Localized heat treatment of aluminum components
 - Heating by welding,
 - Induction heating, etc.

Typ: Seminar Duration: 2 days Fee: 1,050 Euro Lecturers: Dr. Bernd Hochholdinger, Dr. Thomas Klöppel, both DYNAmore Date: 25 January

Online booking: www.dynamore.de/en/ c2124 Compact webinar: www.dynamore.de/en/ c2110-com



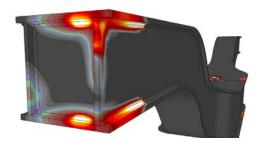
INTRODUCTION TO WELDING SIMULATION WITH LS-DYNA

Typ: Seminar Duration: 1 day Fee: 525 Euro Lecturers: Dr. Tobias Loose, DynaWeld; Dr. Thomas Klöppel, DYNAmore Date: 28 June

Online booking: www.dynamore.de/en/ c2125 Compact webinar: www.dynamore.de/en/ c2111-com



Due to recent developments in LS-DYNA, the complete welding process can be captured. In this regard, the numerical simulation can be performed in several stages where, for instance, the cooling process as well as the associated warping of the structural components can be computed after each welding stage. Moreover, the choice of a suitable material law also allows for the consideriation of microstructural transformations in the welding zone itself or in the heat-affected zone. The resulting residual stress states and any remaining plastic strains can then be taken into account both in the next welding stage as well as in a subsequent



Courtesy of DynaWeld

usability simulation. With these features at hand, it is possible to virtually represent the entire process chain.

The aim of this seminar is to give the participants a brief introduction to the thermomechanical coupled simulation with LS-DYNA. Herein, the required forms of heat sources and heat transfer for a successful welding simulation will be discussed and their definition in LS-DYNA is shown.

Content

- Introduction
- Material models for welding simulations (*MAT_270)
- Heat source computation with SimWeld
- Interface between SimWeld and LS-DYNA
- Modeling heat sources in LS-DYNA
- Implicit solver settings for welding
- simulations
- Time step size control
- Mechanical and thermal contact
- Structured organization of an input deck for several welding stages
- Post-processing

In collaboration with

2/ 0

■ INTRODUCTION TO SHEET METAL FORMING WITH OPENFORM

Typ: Seminar Duration: 1 day Fee: 525 Euro Lecturers: GNS staff member Date: 9 July

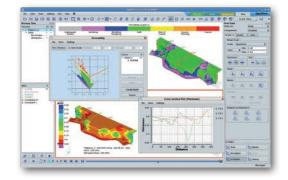
Online booking: www.dynamore.de/en/ c2126 OpenForm is a solver-independent graphical user interface (GUI) designed to aid the generation of input decks for numerical forming simulations as well as to evaluate the numerical results in an intuitive and simple fashion.

Based on an internal standardized metalanguage, the so-called "OpenForm Process Language" OFPL, the mechanical process to be simulated is described consistently regardless of the required solver-specific numerical parameters. Thus, the forming process described in OpenForm can be used simultaneously with different solvers.

The structure of the forming process is captured hierarchically using graphical templates and then translated and exported in the corresponding solver nomenclature using internal converters of OpenForm.

The basic components of these process templates are formed by "items", which are in turn assembled in process "steps" to ultimately become "operations". For LS-DYNA, there already exist many such templates in OpenForm to deal with cold and hot forming of traditional form blanks as well as tailor rolled (TRB), welded (TWB) or sandwich blanks. Content

- Concept of OpenForm
- Preprocessing
- Generation of a forming process
- Description of the physical process
- Creation/Modification of geometric entities
- Selection of numerical parameters
- Postprocessing
- Evaluation of the forming results
- General visualization
- Special evaluation
- Comparison with measured data and other results
- Customization of the GUI in OpenForm



OpenForm is a commercial product of GNS.

In collaboration with





INTRODUCTION TO DRAPING SIMULATION WITH LS-DYNA

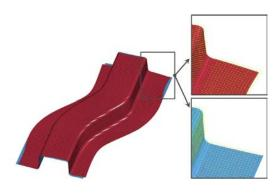
Increasing demands for light-weight structures have made continuous fiber reinforced composite a widely used material in different industries. Due to their typical strongly pronounced anisotropy, the final properties of the parts are dominated by the fiber orientation found in the structure and, thus, by the manufacturing process.

A draping process step defines the fiber orientation in most of the manufacturing processes used today. This particular step includes the forming of a textile that is either dry or only coated by a fluid-like matrix. In order to analyze producability of a part or to predict folds in or the properties of a part in an early stage of the design-process, it is of crucial importance to include the draping in a numerical simulation. Depending on the used matrix material the temperature distribution cannot be neglected in the analysis.

This seminar introduces material models available in LS-DYNA that are tailored for draping and the modeling techniques they are based on. Furthermore, necessary input keyword cards and settings for the process simulation are presented. In particular, the possibilities of a coupled thermalmechanical simulation are discussed in detail. The results of the draping step need to be transferred to following process stages or the structure analysis in order to close the virtual process chain. In this context, the mapping tool ENVYO is briefly presented.

Content

- Introduction to composite materials
- Explanation of anisotropy and direction definitions
- Material modelling
 - Modeling approaches for UD, NCF and woven fabrics
 - Material models in LS-DYNA
- Process simulation
 - Necessary input cardsContact settings
- Simulation of coupled thermal-mechanical processes
 - Introduction to the thermal solver in LS-DYNA
- Specifics of a coupled forming simulation
- Closed simulation process chain using ENVYO



Typ: Seminar Duration: 2 days Fee: 1,050 Euro Lecturers: Dr. Thomas Klöppel, Christian Liebold, both DYNAmore Date: 7 July Online booking:

www.dynamore.de/en/ c2127 Compact webinar: www.dynamore.de/en/ c2112-com



■ INFORMATION DAY: WELDING AND HEAT TREATMENT WITH DYNAWELD AND LS-DYNA

Due to the increasing importance of simulations with welding processes and other heat treatments, numerous extensions have been implemented in LS-DYNA. It is now possible to calculate the complete process chain in several stages.

New material models *MAT_CWM and *MAT_ GENERAL_PHASE_CHANGE are provided for welding and heat treatment in LS-DYNA which enable both an efficient warpage prediction and a detailed residual stress and structure calculation. LS-DYNA furthermore offers special heat source functions for shells and solids with energy input control and special welding contacts such that all welding processes can be captured.



Courtesy of DynaWeld

The preprocessor DynaWeld is used to create complex material cards for LS-DYNA. Herein, the import of data from WeldWare, JMatPro or Sysweld is possible as well as a user-defined input.

This information day aims at simulation engineers who want to obtain an overview of the available tools in LS-DYNA, DynaWeld and SimWeld that can used for model building as well as simulation of welding and heat treatment processes.

Content

- Welding simulation and its inclusion in process simulations
 - Simulation of special welding methods
 - Spot welding
 - Stud welding
 - Friction welding
 - Friction stir welding
 - Induction straightening
- Heat source computation for MSG welding (interface between SimWeld and LS-DYNA)
- Heat treatment and press hardening
- Further developments in LS-DYNA

In collaboration with

dur welo

Typ: Information day Duration: 1/2 day Fee:

free of charge Date: 3 May

Online booking: www.dynamore.de/en/ c2128

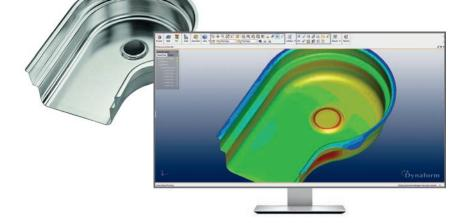




■ INFORMATION DAY: FORMING TRENDS IN LS-DYNA AND ETA/DYNAFORM

Typ: Information day Duration: 1/2 day Fee: free of charge Date: on request The software eta/Dynaform is an effective pre- and postprocessor that has been especially designed for forming simulations. Together with the solver LS-DYNA, it forms a complete package, which fully covers all forming simulation requirements.

Applications, such as determining preliminary sheet metal blanks, generating tool geometries and compensating for springback are covered by the main functions of the software package. Further functions allow for the defininition of complete multistep forming processes based on blank positioning under the influence of gravity



Images courtesy of Egro Industrial Systems AG

right up to simulating springback. Typical output of the simulation include sheet metal thickness distributions, forming forces, the amount and direction of springback or compensated tool geometries as well as the prediction of tear and fold formation.

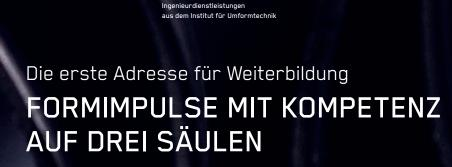
The event addresses interested tool designers and method developers in the field of metal forming who wish to be kept up to date about the latest trends and developments in LS-DYNA and eta/ Dynaform.

This information day presents the latest topics concerned with forming simulation using LS-DYNA and eta/Dynaform. Herein, new requirements, new developments and the current possibilities and limits of various concepts will be discussed.

For more information and event schedules sign up for our information mail or visit us on our website www.dynamore.de.

Content

- Integration of forming simulations into the development process
- Process characterization
- Add-ons and pre-simulation
- Trimming and cutting
- Analyzing calculations
- Calculating springback

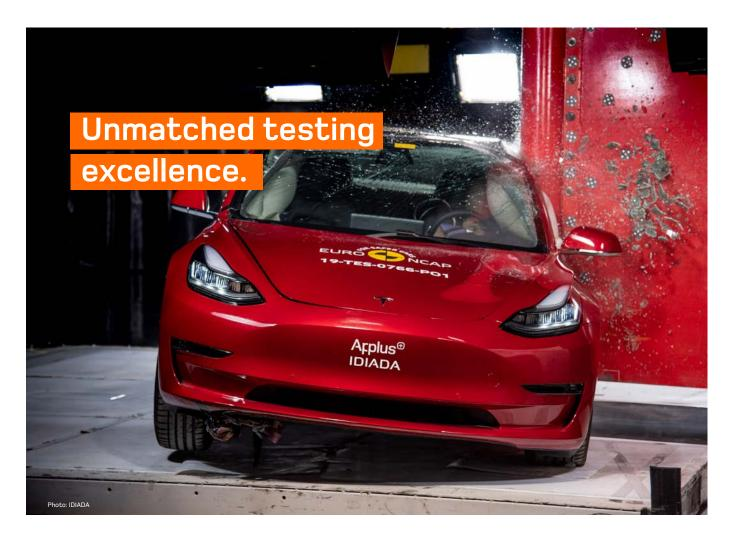


Technik, Software, Coaching

www.formimpulse.de







Applus DatapointLabs + Applus IDIADA: we've got strength in our numbers

Seamless collaboration delivers state of the art robust and reliable material cards ready for full vehicle crash simulations.

New TestPaks® for GISSMO and SAMP-1:

- G-776I LS-DYNA MAT_024+GISSMO shell element failure model for metals
- G-778I LS-DYNA SAMP+GISSMO shell element failure model for ductile plastics (MAT_187+GISSMO)







www.datapointlabs.com | Tel: +1-607-266-0405 | EU: +353 86 898 0355

 $\Delta \mathcal{E}_{\rm p} = \Delta \lambda \, \mathbf{N} = \Delta \lambda \frac{\partial \mathbf{g}}{\partial \boldsymbol{\sigma}}$



Scan to see our complete range of *TestPaks* and CAE Modeler for LS-DYNA.

р

Typ: Seminar Duration: 2 days Fee: 1,050 Euro Lecturers: Dr. Filipe Andrade, Pierre Glay, Dr. André Haufe, Julien Lacambre, Dr. Thomas Münz, all DYNAmore Dates: 10 May Tu) 14 June

- 15 September V) 15 November

^{Tu)} Turin, Italy v) Versailles, France

Online booking: www.dynamore.de/en/ c2130 Compact webinar: www.dynamore.de/en/ c2113-com



ALSO AVAILABLE

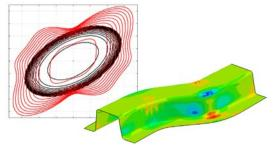
IN FRENCH

MATERIAL MODELING FOR METALS

The aim of this class is to give practical guidelines for the application of the most commonly used material formulations. The focus will be especially on the underlying basic theory as well as on the assumptions made for the corresponding material formulations.

Moreover, besides the practical information about particular input formats and the relevance of special settings, the algorithmic background of the various models will also be highlighted. Finally, diverse applications for the most commonly used metallic material models in LS-DYNA will be illustrated with the help of simple examples.

Prior attendance at the class "Introduction to LS-DYNA" is strongly recommended.



Content

- Review of rheological models
- Stress and strain measures
- Concepts of computational plasticity
- Presentation of the von Mises model
 - Selection of LS-DYNA material models based on von Mises plasticity
 - Description of *MAT_024
 - Calibration of isotropic hardening curves
 - Discussion on some metallic alloys
 - Plasticity with isotropic damage (*MAT_081)
 - A material model for transformation induced plasticity alloys (*MAT_113) Presentation of a Gurson-based material
 - model in LS-DYNA (*MAT_120)
 - A material model with tension-compression asymmetry (*MAT_124)
 - A Generalized Yield Surface model for tension/compression/shear asymmetry (*MAT_224_GYS)
 - Review of anisotropic concepts (e.g. R-Values)
 - Barlat 1989 model in LS-DYNA (*MAT_036)
 - Retrieving Tresca's yield criterion in LS-DYNA A Hill-based model for transverse anisotropy (*MAT_037)
 - The _NLP_FAILURE option
 - Barlat 2000 anisotropic model (*MAT_133)
 - Aretz 2004 anisotropic model (*MAT 135)
 - Short review of kinematic hardening
 - A simple plasticity model with mixed hardening (*MAT_003)

The influence of the element size dependency on

the failure behavior will be presented in the context

of strain and energy equivalence. The issues of

material stability and softening will be discussed

in detail using the Gurson material model. Exercise

examples illustrate the theoretical findings.

- Extension of *MAT_024 to account for mixed hardening (*MAT_225)
- Overview of the mapping capabilities in LS-DYNA

Тур: Seminar Duration: 2 days Fee: 1,050 Euro Lecturers: Dr. Markus Feucht, Daimler AG; Dr. Filipe Andrade, Dr. André Haufe, Dr. Mikael Schill, all DYNAmore Dates 22 March Tu) 17 June 18 November

^{Tu)} Turin, Italy

Online booking: www.dynamore.de/en/ c2131 Compact webinar: www.dynamore.de/en/ c2114-com

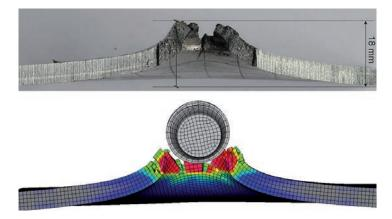


DAMAGE AND FAILURE MODELING

This two-day seminar will discuss and clarify issues related to the complex adjustment of material models considering damage and failure. Starting with the design process of the experimental layout, the seminar will embrace everything to the point of actually creating material cards using LS-DYNA, thereby reflecting the entire verification and validation process.

Herein, a detailed explanation of the conversion of experimental data into true Cauchy stresses and logarithmic strains will be given. Moreover, the dependency of deformations on anisotropy and triaxiality will be discussed under inclusion of the complex descriptions of failure.

Of particular interest will be the influence of the model reduction with shell elements and their influence on failure models of, e.g., Wierzbicki, on the basis of Gurson, Johnson-Cook and extended Barlat models.



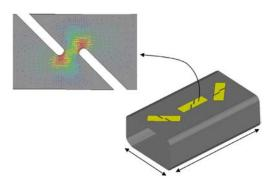
Courtesy of FVV (Forschungsvereinigung Verbrennungskraftmaschinen e.V.) and Inprosim GmbH



ADVANCED DAMAGE MODELING: ORTHOTROPIC MATERIALS

This one-day course is intended for engineers and researchers who already have relevant experience in the area of material damage and failure. Therefore, the main goal of this class is to present the current modeling capabilities of LS-DYNA regarding the simulation of complex degradation phenomena typically observed in materials that are used in industrial applications.

For instance, the use of aluminum extrusions in the automotive industry has significantly increased over the last years, especially due to their low density and excellent energy



absorption under crash loadings. However, such materials exhibit a highly orthotropic behavior both in plasticity and in failure for which an orientationdependent damage accumulation is necessary for accurate results. Polymers are a further example of materials that, under certain circumstances, require a more advanced treatment of the damage modeling than the typically applied scalar damage models.

In this class some important concepts regarding orthotropic and anisotropic damage are reviewed as well as typical modeling approaches found in literature. Advanced damage models implemented in LS-DYNA are then presented in detail.

In particular, attention is devoted to the modular damage/failure model in *MAT_ADD_ GENERALIZED_DAMAGE for which some simple application examples are shown.

Prior attendance at the class "Damage and Failure Modeling" is strongly recommended.



c2132 Compact webinar: www.dynamore.de/en/ c2115-com



DYNAmore Material Competence Center

MATERIAL DATA UP TO DAMAGE AND FAILURE

The DYNAmore Material Competence Center offers the entire engineering service from a single source. From testing to delivery of a material card calibrated for the specific customer request:

- Complete material characterization for crash and process simulation
- Standardized parameter identification for conventional material models
- Advanced parameter identification for high-end material models including damage and failure behavior
- Verification and validation of material cards based on component tests
- Consulting for material model selection, necessary characterization tests and identification strategy

We are sure that we can also offer an economically interesting solution for your material challenge. Please contact us!

Contact

DYNAmore GmbH, Material Competence Center MCC Kolumbusstrasse 47, 70771 Leinfelden-Echterdingen, Germany info@dynamore.de, www.dynamore.de/en/mcc





Typ: Seminar Duration: 1 day Fee: 525 Euro Lecturer: Charlotte Keisser, Katharina Liebold, both DYNAmore Dates: 16 June

- 12 October V)
- 17 November
- ^{v)} Versailles, France

Online booking: www.dynamore.de/en/ c2133



Typ: Seminar Duration: 2 days Fee: 1,200 Euro Lecturer: Prof. Dr. Stefan Kolling, TH Mittelhessen Date: 21 April

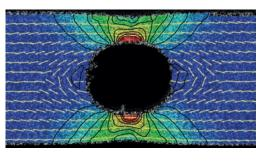
Online booking: www.dynamore.de/en/ c2134d Compact webinar: www.dynamore.de/en/ c2177





PARAMETER IDENTIFICATION WITH LS-OPT

The use of new materials, such as plastics, composites, foams, fabrics or high-tensile steels demands the application of highly complex material models. These material formulations are generally associated with numerous material parameters. The optimization program LS-OPT is ideally suited for identifying these parameters. In the identification process, an automatic comparison is carried out between the experimental results and the simulation results of LS-DYNA. Thereafter, the error between experiments and simulations is minimized.



In this seminar, a brief introduction to LS-OPT is given with a focus on the application of LS-OPT to determine material parameters. No prior knowledge about optimization or the application of LS-OPT is required.

Content

- The optimization problem for the parameter identification
 - Objective function: minimization of deviations between simulations and experiments (least-squares principle)
 - Constraints
 - Optimization variables
 - Normalization and weighting
- Brief introduction to LS-OPT
- Graphical User Interface (GUI)
- Simultaneous adaptation of several experiments (e.g. tensile, shear and biaxial tests)
- Starting LS-DYNA simulations and job control in LS-OPT
- Analysis and evaluation of optimization results
- Execution of examples

MODELING POLYMERS AND ELASTOMERS IN LS-DYNA

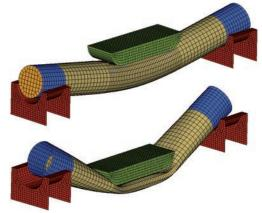
For a variety of industrial applications, polymers (i.e. thermoplastics, foams and rubber materials) have become more and more important. Especially foams are widely used in the automotive industry because of their energy absorbing properties and their beneficial stiffness to density ratio.

Compared to other commonly used materials, such as steel or aluminum, the material behavior of foams is much more complex. Rubber and glue materials are in general nonlinear elastic. Especially for rubber materials, rate-dependency and damage have a great influence on the hysteresis formation. Thus, these properties need to be considered in the constitutive material formulation. Moreover, thermoplastics exhibit a very complex material behavior ranging from viscoelasticity to viscoplasticity with fundamental differences to the properties of metallic materials.

Following this, the reproduction of the material behavior of thermoplastics, foams, glue and rubber materials within a finite element analysis represents a challenging task for the simulation expert. The program LS-DYNA offers its users a wide range of material models that have been developed exclusively for the modeling of these materials. The choice and the application of such special material models requires thorough knowledge of the theoretical as well as the numerical background.

The goal of this seminar is to provide an overview of the available material models for thermoplastics, foams, rubbers and glues in LS-DYNA and to give guidance to apply them properly. Additionally, their practical usage will be discussed and the theoretical background of these models will be presented. The topics of parameter identification, experimental set-up and evaluation of experimental results will also be addressed. Small example problems will illustrate various application cases of the material models implemented in LS-DYNA.

- Presentation of various applications
- Discussion of the material behavior of
- polymers
 Foams: reversible, crushable and semi-crushable foams; appropriate material models;
- preparation of test results
 Rubber materials: quasi-static and dynamic behavior; incompressibility; experimental set-up; data preparation; parameter identification
- Glue materials: structural glue, installation glue, screen glue; modeling of glue lines; material behavior and material modeling of glue; experiments for the evaluation of material parameters
- Thermoplastics: material models for small and large deformations; experimental set-up, data preparation: validation and verification



Courtesy of Dow Deutschland Anlagengesellschaft mbH



Take safety to new levels

Discover the benefits of the industry-standard solution for Crash and Safety simulation

ANSA pre- processor's com-plete toolsportfolio covers all international regulations for Crash and Safety. Dedicated tools streamline multi-variant simulation reducing drastically modeling work cycles. Models are easily converted for dif-ferent solvers offering superb analysis flexibility. The intel-ligent interfaces guide you through faster and more com-prehensive modeling and re-porting processes. META post- processor's perfor-mance, makes model size and memory usage irrelevant, while the offered automation for, plots handling models compar-ison, correlation studies, and report generation, saves pre-cious time. The innovative collaboration platform, enables you to share your work through a desktop sharing remote app and web viewer applications, and also offers the capability to meet with your colleagues in Virtual Reality rooms.



physics on screen

www.beta-cae.com

Typ: Seminar Duration: 1 day Fee: 525 Euro Lecturers: Dr. Thomas Klöppel, Christian Liebold, both DYNAmore Dates: 23 April 04 May ⁽⁶⁾

14 June Tu)

 $^{\text{G})}$ Gothenburg, Sweden $^{\text{Tu})}$ Turin, Italy

Online booking: www.dynamore.de/en/ c2135

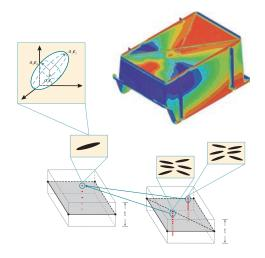
SIMULATION OF SHORT FIBER REINFORCED POLYMERS

Besides standard plastic materials, more and more short and long fiber reinforced plastic materials are used to manufacture automotive components, aircraft parts, sports equipment and standard household appliances. Since the local properties of this group of materials are highly dependent on the production process, not only are new material models necessary, which allow for the consideration of the complex load bearing capabilities and damage mechanisms of these materials properly, but also new modeling techniques which allow for the closure of the simulation process chain for these materials.

Short fiber reinforced composite components are usually manufactured using an injection or compaction process. Thereby, carbon or glass fibers with a length of approximately 0.1 mm to 1.0 mm are brought into final shape together with a resin material. Strong local anisotropies in such material lead to complex structural mechanic effects which need to be captured within the simulation. In this course material models available in LS-DYNA are introduced and discussed.

As the consideration of the manufacturing process of such components plays an important role to be predictive in the structural analysis, different ways to consider results from other software tools used for the process simulation will be introduced. The simulation process chain is closed for this specific group of materials using the software tool ENVYO. Thereby, several homogenization strategies and the respective input parameters will be discussed and illustrated in application examples. Contents

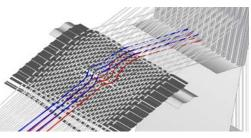
- Introduction to composite materials
- Anisotropy and definition of directions
- Material modeling
- Material models for short fiber reinforced composites in LS-DYNA
- Failure criteria established by Tsai-Hill, Tsai-Wu and *MAT_GENERALIZED_DAMAGE
- Evaluation of process simulation results, especially injection molding
 Homogenization strategies
- Mori-Tanaka, self-consistent method
 Closure-Approximations
- Introduction into ENVYO to close the simulation process chain for short fiber reinforced composites



SIMULATION OF CONTINUOUS FIBER REINFORCED POLYMERS

Increasing requirements on resistance and durability in conjunction with weight reduction have advanced the development of composite materials very strongly within the last decades. Composites are no longer only used for special applications or subordinate components, but increasingly for components in volume production. Hence, concepts are in demand to capture the complex mechanisms of load transfer and failure within numerical simulations.

A very important subgroup of "composites" consists of long fiber reinforced composite materials. They typically consist of high-strength carbon or glass fibers which are unidirectionally embedded in thin layers of an epoxy resin matrix.



Courtesy of Deutsches Institute für Textil- und Faserforschung

This seminar gives an overview on potential modeling techniques of this subgroup. The strong anisotropy of these composite structures leads to a complex mechanical behavior which has to be captured in the simulation. Therefore, the available material models in LS-DYNA are introduced and discussed in-depth. Some of these models are implemented and co-developed with the support of DYNAmore employees. Furthermore, different methods of modeling the phenomena of delamination are shown. The applicability and limits are demonstrated by means of small numerical examples.

Content

- Introduction to composite materials
- Laminate theory
- Structure modeling and model assumptions
- Material modeling
 - Discussion of existing material models in LS-DYNA
 - Failure criteria of Chang-Chang, Tsai-Wu and Hashin
- Modeling of delamination
- Cohesive-elements and tiebreak contact
- General effects by means of examplesVisualization of simulation results with
- LS-PrePost

Typ: Seminar Duration: 2 days Fee: 1,050 Euro Lecturers: Dr. Thomas Klöppel, Christian Liebold, both DYNAmore Dates: 19 April 05 May ^{G)} 15 June ^{Tu)} 19 October

 $^{\mbox{Go}}$ Gothenburg, Sweden $^{\mbox{Tu})}$ Turin, Italy

Online booking: www.dynamore.de/en/ c2136 Compact webinar: www.dynamore.de/en/ c2116-com





Knowledge for tomorrow's automotive engineering.

Order your

www.carhs.de/companion

free copy!

Stay informed and advance your knowledge

with over 130 seminars, events and up-to-date technical knowledge in:

» Passive Safety
» Active Safety
» Autonomous Driving
» Electric Mobility
» Dummy & Crash-Test
» Engineering & Simulation

www.carhs.de

ON SITE & ONLINE



April 20 – 21, 2021 Congress Park Hanau Germany





CAE

COMPANIO

Empowering Engineer

COMPAN



May 18 – 20, 2021

Vogel Convention Center Würzburg

www.safetyweek.de









Typ: Seminar Duration: 2 days Fee: 1,200 Euro Lecturer: Dr. Len Schwer, Schwer Engineering & Consulting Services Date: 30 September

Online booking: www.dynamore.de/en/ c2137 CONCRETE AND GEOMATERIAL MODELING WITH LS-DYNA


Constitutive models for concrete and geomaterials (rock and soil) are typically based on the same mathematical plasticity theory framework used to model common metals. However, the constitutive behavior of concrete and geomaterials differs from that of metals in three important ways:

- 1. They are (relatively) highly compressible, i.e., pressure-volume response
- 2. Their yield strengths depend on the mean stress (pressure), i.e. frictional response
- 3. Their tensile strengths are small compared to their compressive strengths.

These basic differences give rise to interesting aspects of constitutive modeling that engineers trained in classical metal plasticity may not be familiar with. The course starts from the common ground of introductory metal plasticity constitutive modeling and successively builds on this base adding the constitutive modeling features necessary to model concrete and geomaterials. The LS-DYNA constitutive models covered are adequate for modeling most types of rock, all concretes, and a large class of soils. The course is intended for those that are new to concrete & geomaterial constitutive modeling, but will also be useful to those seeking a more in-depth explanation of the LS-DYNA concrete and geomaterial constitutive models covered

A significant portion of the course is devoted to understanding the types of laboratory tests and data that are available to characterize concrete and geomaterials. Unlike most metals, whose strength is characterized by a single value obtained from a simple uniaxial stress test, concrete and geomaterial characterization requires a matrix of laboratory tests. A knowledge of how these tests are performed, the form and format, of typical laboratory test data, and the interpretation of the data for use with a concrete or geomaterial constitutive model is essential to becoming a successful concrete & geomaterial modeler.

The basic mathematics of the LS-DYNA concrete and geomaterials constitutive models are covered with an emphasis on how the mathematics can aid the modeler in fitting constitutive models to the available laboratory data. The mechanics of the constitutive model are emphasized to provide the modeler with the insights necessary to easily separate cause and effect in these complicated constitutive models. Exercises in fitting the LS-DYNA concrete and geomaterial constitutive models to typical laboratory data are used to illustrate the data and the constitutive models.




Courtesy of Schwer Engineering

SIMULATION OF THERMOPLASTICS WITH LS-DYNA

This one-day course is aimed at LS-DYNA users who are involved in the practical modelling of thermoplastic polymers. After a short theoretical introduction to the mechanical behaviour of thermoplastics, the tests that are necessary to identify the parameters of various constitutive models will be shown. The evaluation of experiments for material characterization will be discussed in detail and how to generate material cards from the experimental data will be shown.

The focus is set on phenomenological constitutive models where the range of applicability is explained in detail. The application of the discussed models is demonstrated by exercises.



Content

- Mechanical behavior of polymer materials
 - Non-reversible deformations
 - Damage mechanisms of thermoplastics
- Continuum Mechanical Basics
 - Deformation measures
 - Volumetric expansion
 - Plastic transverse contraction
 - Strain and stress measures
- Experimental characterization of unreinforced and reinforced thermoplastics
 - Based on tensile tests
 - Based on bending tests
- Modeling
 - Isochoric constitutive behaviour with von Mises plasticity (*MAT_024)
 - Visco-plastic constitutive behaviour with *MAT_024
 - Different flow behavior in tensile and compressive loading: *MAT_124 and *MAT_187 (SAMP-1)
 - Thermoplastics with increasing macroscopic volume with SAMP-1 (*MAT_187)
 - Fiber-reinforced thermoplastics with anisotropic elastic and plastic deformation behavior (*MAT_157)
 - Damage modeling of thermoplastics with *MAT_ADD_EROSION (GISSMO)

Typ: Seminar Duration: 1 day Fee: 525 Euro Lecturer: Dr. Martin Helbig, DYNAmore Date: 01 July

Online booking: www.dynamore.de/en/ c2138 Compact webinar: www.dynamore.de/en/ c2117-com





USER MATERIALS IN LS-DYNA

LS-DYNA offers the possibility to implement custom material models into the code of the program. In this regard, the user-developed material routines will be compiled and linked with the corresponding LS-DYNA object-files. The seminar aims at users from industrial as well as academic research facilities who would like to integrate their own material models in LS-DYNA and are interested in discussing their experience with the implementation in a wider circle of users.

Content

н.

- Demonstration of the development procedure
 Recommended compiler and
 - compiler options - Potential additionally required libraries
 - Access to data structures
- Implementation of a custom material routine in LS-DYNA
- On request, your custom models can be discussed and edited during the seminar



Typ: Seminar Duration: 1/2 day Fee: 300 Euro Lecturer: Dr. Tobias Erhart, DYNAmore Date: 22 October

Online booking: www.dynamore.de/en/ c2139 Compact webinar: www.dynamore.de/en/ c2118-com



INFORMATION DAY: COMPOSITE ANALYSIS WITH LS-DYNA

Due to the increasing importance of lightweight construction, where the aim is not only to economize on weight but also to improve rigidity and strength, the use of composite materials has increased dramatically over recent years. If considerations are made regarding the use of such materials for crash-relevant components, the requirements of simulation tools increase enormously - especially in automotive construction. As a consequence, numerous enhancements have been implemented in LS-DYNA.

The aim of this information day is to inform participants about the state of the art in simulating composite materials. In particular, an overview of existing options in LS-DYNA for simulating composite materials is given and current developments will also be discussed. A further focus will be on the presentation of the software DIGIMAT, which allows

micro

for the analysis of the microstructure of composite materials. The possibility of coupling DIGIMAT with LS-DYNA will also be addressed.

Content

- Overview of techniques to model composite materials in LS-DYNA
- Insight into the latest developments in LS-DYNA regarding composite materials (material formulations, elements, delamination mechanisms)
- Visualization of simulation results
- Overview of the application of DIGIMAT for composite materials
- Coupling DIGIMAT with LS-DYNA

In collaboration with



Tvp:

- Information day Duration:
- 1/2 day
- Fee:
- free of charge Lecturers:
- e-Xstream and
- DYNAmore staff
- member Date:

16 April

Online booking: www.dynamore.de/en/ c2140



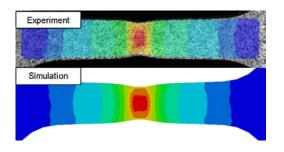


Typ: Information day Duration: 1/2 day Fee: free of charge Lecturers: **DYNAmore** staff member Date: 19 July

Online booking: www.dynamore.de/en/ c2141

Increasing requests on the forecast quality of numerical simulations, as well as the development of new materials are the new challenges for the characterization of mechanical material parameters.

For example, numerical production and process simulation and the subsequent transfer of prestrains, pre-damages and sheet thinning to crash simulation require an increasingly complex characterization of the mechanical material parameters. The deformation and damage behavior of components made of fiber-reinforced thermoplastics can also be predicted much better if anisotropic and viscoplastic material properties are taken into account. For large deformations or highly plastic material behavior (e.g. for thermoplastics), it is no longer sufficient to describe the material behavior only with material parameters such as poissons ratio, young's modulus or yield stress. More complex material descriptions that are capable of describing the deformation and damage



behavior of the materials will eventually become necessary, specifically for the application and the type of load in the component as accurately as possible

For this purpose, the necessary mechanical properties are determined by means of suitable experiments, which provide the basis for the material card in the further calibration process. Typically, the experiments performed are simulated with the material card and the virtual results are compared with the experimental measurements. The forecasting quality of the material card can be successively optimized with the aid of a "reverse engineering process".

On the information day the following topics will be presented and deepened:

- Which experiments are necessary to describe a material sufficiently precise?
- Method of optical strain measurement (Digital Image Correlation)
- How are strains measured and stresses determined?
- How is a yield curve created from this?
- How can anisotropic material behavior in metals and plastics be detected, characterized
- and taken into account in the simulation? How to create a simple MAT24 card?
- How is strain rate dependence determined
- and defined in the simulation? Insight into material characterization with the
- help of "Full-Field Calibration (FFC)" Requirements for the calibration of complex
- material models

■ INFORMATION DAY: SIMULATION OF PLASTICS WITH LS-DYNA

Information day 1/2 day free of charge

Тур:

Fee:

Date:

Duration

on request

Today, mechanically loaded plastic components are used in nearly all engineering environments. In recent years, their use has particularly increased in the automotive industry. Herein, extremely complex material models are needed to model such components realistically in a finite element simulation.

Plastics are usually much more complicated in their material behavior than, for example, steel or aluminium. Frequently encountered properties of plastics are nonlinear elasticity, viscoelasticity, viscoplasticity, strain rate-dependent failure and anisotropic material behavior. Moreover, the usual von Mises flow criterion is normally insufficient for a description of elastoplasticity.

During this information day, experts will report on their experience with material modeling and the simulation of plastics. Part of the lectures will be different experiments for the identification of material parameters and classification of different plastic types.

Application examples from the calculation of relevant components will also be covered in the presentations. DYNAmore experts will provide information on current possibilities and the latest developments in LS-DYNA regarding the material modeling of plastics. In a final discussion, participants will have an opportunity to ask questions and to exchange their experience with others.

Content

INFORMATION DAY: MATERIAL CHARACTERIZATIONS AND MEASUREMENT

- What are the problems when modeling н. plastics?
- Discussion of elastic, visco-elastic and visco-plastic material models
- Failure/localization/softening
- Classification of plastics
- Material models in LS-DYNA
- н. Experimental techniques:
 - Quasi-static, dynamic experiments - Local strain measurement
- Identification of material parameters -
- How does the manufacturing process
- influence the mechanical behavior of plastics?
- User subroutines with custom material laws
- Examples of use н.





BGOMPUTE

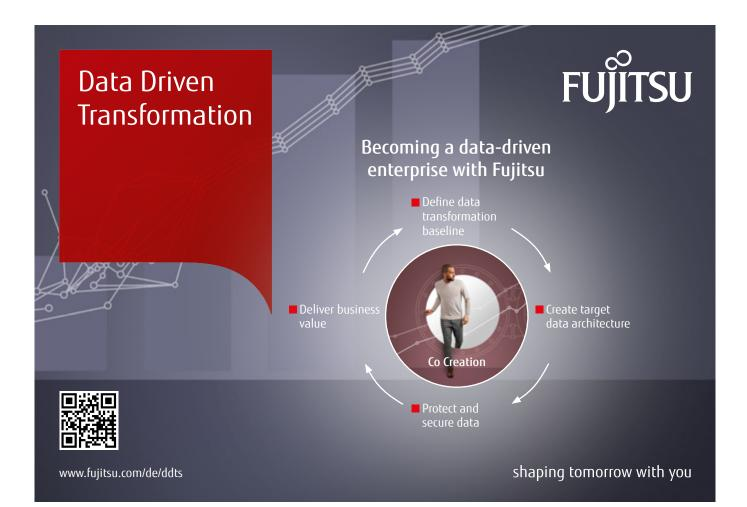


Gompute has provided a ready-to-use platform for your simulations since 2002.

Bare metal machines Infiniband interconnect Short or long term periods From 1 to thousands of cores Flexible licensing available

FREE TRIAL

www.gompute.com





Typ: Seminar Duration: 2 days Fee: 1,050 Euro Lecturers: Pierre Glay, Dr. Maik Schenke, Dr. Christoph Schmied, all DYNAmore Dates: 11 March ^{v)}

19 May

- 27 September
- 15 November V)

^{V)} Versailles, France

Online booking: www.dynamore.de/en/ c2143d Compact webinar: www.dynamore.de/en/ c2119-com

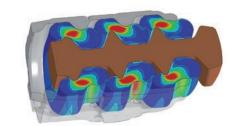




IMPLICIT ANALYSIS WITH LS-DYNA

In recent years, the simulation possibilities in LS-DYNA using implicit time integration have been enhanced extensively. The main areas of application for implicit analyses include linear and nonlinear static computations, natural frequency analyses, springback, lengthy transient simulations, systems with preload, etc. The aim of the seminar is to give participants an overview of the possibilities and limits of implicit simulations using LS-DYNA. In particular, attention will be devoted to the required input cards for such simulations.

The seminar is recommended for engineers intending to use LS-DYNA to carry out implicit simulations. In addition, experienced "explicit users" learn about what to bear in mind when converting explicit into implicit input decks. Examples will be given during the seminar to illustrate the functionality of the implicit options.



Courtesy of Dellner Couplers AB

in vehicle NVH simulation.

Content

- Differences between explicit and implicit: theory, application, examples
- Input syntax for implicit control cards
- Linear static analysis: options, linear elements, boundary constraints, direct/ iterative solvers, accuracy
- Dynamic analysis: Newmark method, input parameters, lumped/consistent mass matrix
- Nonlinear analysis: solution methods (Newton, BFGS, arclength), convergence, tolerances, output, automatic step size strategy
- Eigenvalue analysis: options, modeling ×. aspects, intermittent output
- Modal analysis, linear buckling
- . Frequency response function
- Switching: implicit/explicit, explicit/implicit
- Element types for implicit: linear and .
- nonlinear elements Material models for implicit analyses
- Contact types for implicit: options, Mortar contact
- Troubleshooting convergence problems
- Summary with checklist of most important settings for implicit calculations

Basic knowledge of LS-DYNA or prior attendance at the seminar "Introduction to LS-DYNA" is recommended.

Тур: Seminar Duration: 1 day Fee: 600 Euro Lecturer: Dr. Yun Huang, LST LLC Date 07 October ^{U)}

^{U)} Ulm, Germany

Online booking: www.dynamore.de/en/ c2144 Compact webinar: www.dynamore.de/en/ c2120-com



The objective of the training course is to introduce the frequency domain vibration, fatigue and acoustic features of LS-DYNA to users, and give a detailed look at the application of these features

This course is recommended for engineers who want to run NVH or other frequency domain vibration, fatigue and acoustic simulation problems with LS-DYNA. This course is useful for engineers and researchers who are working in the area of vehicle NVH, aircraft/spacecraft vibro-acoustics, engine noise simulation, machine vibration testing and simulation, etc.

Content

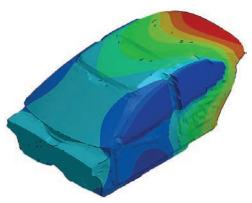
Introduction

- NVH theory and lab testing technology, overview of LS-DYNA frequency domain features and applications, frequency domain vs. time domain, Fourier transforms
- Frequency Response Function (FRF)
- Modal superposition method, damping, nodal force/resultant force FRF
- Steady State Dynamics (SSD) with harmonic loading
- Large mass method for enforced motion, Equivalent Radiated Power (ERP), mode expansion with LS-PrePost
- Random vibration with PSD loading Correlated and uncorrelated multiple PSD excitations, acoustic wave, pre-stress condition

Acoustics

■ NVH, FREQUENCY DOMAIN ANALYSIS AND FATIGUE WITH LS-DYNA

- Rayleigh method, Kirchhoff method, BEM, FEM, acoustic panel contribution analysis, vibro-acoustic problems, Muffler transmission loss analysis, ATV and MATV techniques, acoustic eigenvalue analysis, incident waves, half-space problem, weighted SPL, radiated sound power
- Response spectrum analysis Input earthquake spectrum, modal combination methods (SRSS, CQC, etc.), multi input spectra
- Fatique Fatigue analysis in harmonic/random vibration environment, Miner's rule, S-N curves, Dirlik method
- Advanced topics
- SEA (Statistical Energy Analysis), brake squeal analysis; NVH based on IGA Workshop



FROM EXPLICIT TO IMPLICIT SIMULATION MODELS IN LS-DYNA

Product development today means satisfying requirements within a variety of fields like crash safety, durability and sound comfort for a passenger car. In a CAE-driven development process, this puts high demands on the multi-disciplinary capabilities of analysis tools. The one-code strategy of LS-DYNA provides a complete solution for these demands, making it possible to use the same analysis model for many different load cases, from largedeformation rapid events like drop test and crash analyses to non-linear quasi-static analyses, and linear dynamics in the frequency domain.

Many possibilities exist to reuse the same models developed for rapid events and explicit time integration for non-linear quasi-static analyses and linear statics with only minor modifications. Many users could benefit from taking advantage of these.

This course addresses the conversion of an existing explicit LS-DYNA model to an implicit version of it. In detail, it focuses on how to set up non-linear implicit analyses in LS-DYNA starting from explicit (crash-worthiness-type) models. It is a hands-on course with many workshop examples, ranging from basic set-up of linear stiffness analyses to more involved non-linear sub-system analyses. Practical troubleshooting tips and guidance on how to avoid many common pitfalls are also given.

No previous knowledge of implicit analyses in LS-DYNA is required, as the course starts out on a basic level in this filed, but basic knowledge of LS-DYNA or prior attendance at the seminar "Introduction to LS-DYNA" is recommended.

Content


- Basic set-up using control card templates
- Contacts
- Multiple load steps
- Elements and materials for implicit analysesAdvanced set-up: possible control card
- modifications
- Troubleshooting convergence issues
- Conversion examples



Typ: Seminar Duration: 2 days Fee: 1,050 Euro Lecturer: Dr. Anders Jonsson, Dr. Christoph Schmied, both DYNAmore Date: 29 June Online booking: www.dynamore.de/en/

www.dynamore.de/en/ c2145 Compact webinar: www.dynamore.de/en/ c2121-com





Explore the unlimited possibilities of HPC in the cloud: agile, intelligent, compliant

Visit us at: www.rescale.com



SMOOTHED PARTICLE HYDRODYNAMICS (SPH) IN LS-DYNA

Тур: Seminar Duration: 2 days Fee: 1,200 Euro Lecturer: Prof. Mhamed Souli, Universität Lille Dates: 24 February 01 July V)

V) Versailles, France

Online booking: www.dynamore.de/en/ c2146



Attendees of this seminar will be introduced to the theoretical basics of the meshless method "Smoothed Particle Hydrodynamics" (SPH) and receive guidance for its practical application in LS-DYNA. The seminar will thoroughly illustrate the necessary configurations in the LS-DYNA input deck to realize a successful nonlinear SPH simulation and will furthermore clarify the differences to conventional FEM. Due to the true meshless nature of SPH, the method is perfectly suitable in situations with very large deformations. Typical applications of SPH in LS-DYNA include impact simulations of fluids or solids or other scenarios where it is essential to capture the momentum exchange accurately. Attendees will learn the application of the SPH with the aid of many workshop examples.



The course instructor Prof. Mhamed Soul of the University of Lille is a long-term software developer at LST LLC and is frequently implementing new features for the methods ALE and SPH in LS-DYNA. This seminar is geared towards engineers who have already worked with LS-DYNA and would like to use SPH as a meshless method.

Content

- Introduction
- General possibilities/applications
- Development and classification of the method н.
- н. Principal idea of the SPH method
 - Particle approximation of field functions
 - Characteristic length scales
 - Renormalization
 - Tension instability and possible
 - countermeasures
 - Available formulations
 - Comparison of SPH with FEM
 - Symmetry boundary conditions
- Contact modeling
- SPH to FEM
- SPH to SPH
- SPH to DEM
- Conversion of finite elements to SPH at failure
 - Input parameters
 - Control settings
- Output settings
- Pre- and postprocessing with LS-PrePost
- Sample applications

INTRODUCTION TO SMOOTHED PARTICLE GALERKIN METHOD FOR MANUFACTURING AND MATERIAL-FAILURE ANALYSIS

This one-day class will introduce the Smoothed Particle Galerkin (SPG) method and its application in manufacturing and material failure analysis. The SPG method is developed for modeling large deformation and material failure in semibrittle and ductile materials in three-dimensional solid structures, in which a bond-based failure mechanism is utilized to model material failure. This method can be used to bridge the Lagrangian FEM and is exclusively available in LS-DYNA. The class will provide the fundamental background, LS-DYNA keywords, practical applications (in analyzing relatively low speed manufacturing processes such as metal cutting, FDS, SPR and high velocity impact penetration on concrete and

Content

Overview and introduction

and latest developments.

Overview of LS-DYNA meshfree methods: General features, capability and

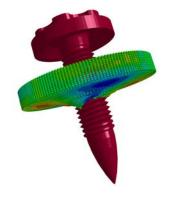
metal targets) with some experimental validations

- applicability of different meshfree kernels - Introduction to LS-DYNA SPG method
- Motivation, fundamentals, keywords
- Examples of SPG in non-failure analysis
- Elastic wave propagation & Taylor impact SPG for ductile failure analysis in
 - manufacturing processes
 - Input deck for SPG failure analysis:
 - Control cards, SPG parameter cards, contact cards, material cards
 - SPG bond failure mechanism
 - Applications of SPG in destructive manufacturing analysis

- Metal cutting, machining, riveting, friction drilling, FDS
- Convergence study and sensitivity study to SPG parameters
- SPG for impact penetration and fragmentation analysis
 - LS-DYNA keywords for SPG analysis of impact and fragmentation phenomena
 - Control cards, SPG parameter cards, contact cards, material cards
 - SPG self-contact algorithm to prevent

material fusion and self-penetration - Numerical simulations of impact penetration

- and fragmentation processes
- Penetration and perforation of
- metal targets
- Perforation of multi-layered targets
- Penetration and perforation of concrete targets
- Convergence study and sensitivity study to SPG parameters





^{U)} Ulm, Germany



c2122-com



Online booking:

c2147 Compact webinar: www.dynamore.de/en/






■ INTRODUCTION TO EFG

Structural deformations usually occur when particularly soft materials like rubber or foam are subjected to stress, or when metals are massively formed, such as during forging or extrusion. Their simulation requires numerical calculation methods that are superior to conventional methods. One of these methods is the Element Free Galerkin (EFG) method.

The participants of this seminar receive an introduction to the theoretical basics and background of the EFG method. Furthermore, the



required settings in the LS-DYNA input deck, which are required for the realization of a successful nonlinear EFG simulation, will be discussed in detail.

Especially, the new possibilities of local adaptivity in combination with implicit time integration and coupling to thermal analysis will be addressed. Additionally, the possibilities of fracture simulations using discontinuous EFG formulation will be discussed. The course includes practical exercises to deepen the basics.

Content

- Introduction to the EFG method
 - Comparison of EFG to SPH and FEM
- Overview of keywords
- Global and local adaptivity in EFG
- Exercises
- Applications possibilities

Typ: Webinar Duration: 1 days Fee: 400 Euro Lecturers: Dr. Maik Schenke, DYNAmore Dates: 29 April 29 November

Compact webinar: www.dynamore.de/en/ c2123-com





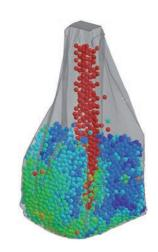
DISCRETE ELEMENT METHOD (DEM) IN LS-DYNA

The discrete element method (DEM) is usually applied to predict the behavior of different types of granular media during mixing processes, storage and discharge or transportation on belts. Herein, the interaction of the spherical particles with themselves as well as their surrounding deformable or rigid structures can be taken into account. Friction coefficients as well as spring and damper constants can be defined in normal and tangential direction. Wet particles can be estimated with the aid of a capillary force model and a certain roughness of the spherical particles can be achieved by introducing a rolling friction.

A continuum-mechanical description can be obtained with the introduction of "bonds" between the particles. Herein, the required mechanical behavior of the bonds is automatically computed by LS-DYNA using the parameters given in the material card. With the definition of a fracture energy release rate of the bonds, fracture mechanics of brittle materials can be studied. Attendees of this seminar will obtain an overview of the involved material cards of a successful DEM simulation. For a better understanding of the involved parameters, simple examples will be presented addressing particle-particle as well as particle-structure interaction. Finally, the associated experiments will be discussed that are needed to determine the involved parameters.

Content

- Introduction to granular materials
- Involved keywords and their options
- Setting up DEM simulations with deformable/ rigid structures
- Physical meaning of the parameters and their experimental determination
- Practice examples



Тур:

Seminar Duration:

1 days Fee:

525 Euro

Lecturers: Dr. Nils Karajan, Dr. Maik Schenke, both DYNAmore Date:

20 September

Online booking: www.dynamore.de/en/ c2149 Compact webinar: www.dynamore.de/en/ c2124-com





Typ: Seminar Duration: 2 days Fee: 1,200 Euro Lecturer: Prof. Mhamed Souli, Universität Lille Dates: 22 February 29 June ^{V)} 21 September

V) Versailles, France

Online booking: www.dynamore.de/en/ c2150 Compact webinar: www.dynamore.de/en/ c2150





ALE AND FLUID-STRUCTURE-INTERACTION IN LS-DYNA

In this seminar, you will receive comprehensive information about the latest developments in LS-DYNA to analyze fluids and, in particular, the fluid-structure interaction using its Arbitrary Lagrangean Eulerian (ALE) capabilities. Attendees will learn about the theoretical background, how fluids are implemented in LS-DYNA using ALE, and will gain a deeper understanding of these concepts with the aid of many hands-on examples.

The seminar is directed towards advanced LS-DYNA users, who would like to solve problems in the fields of aquaplaning, tank sloshing, tank dropping (partially and completely filled), bird strike, viscous flow, ship collision, underwater explosion and acoustics in air and water. Prior knowledge of fluid dynamics is not required.

The course instructor Prof. Mhamed Souli of the University of Lille is a longtime program developer at LST LLC who implements new features for ALE/SPH in LS-DYNA.

Content

- Basic theoretical background
- Navier-Stokes equation
- Mass- and energy balance Selection of material models
- Selection of equations of state
- Discretization and numerical Solution
- Lagrangean formulation

- Eulerian formulation
- ALE formulation
- Moving Eulerian mesh
- Operator-Split method
- Advection schemes
- Algorithms for mesh smoothing
- Multi-material ALE
- Pressure relaxation based on volume fractions
- Interface reconstruction
- Fluid-structure interaction
 - Constraint method
 - Penalty method
 - Leakage and methods to avoid it
- Vibro-Acoustic
- Explosions
- Practice examples



Courtesy of Hankook Tire Co.

ICFD - INCOMPRESSIBLE FLUID SOLVER IN LS-DYNA

This course provides an introduction to the incompressible fluid solver (ICFD) in LS-DYNA. It focuses on the solution of CFD problems, where the incompressibility constraint may be applied, e. g. ground vehicle, aerodynamics, hemodynamics, free-surface problems, ship hydrodynamics, etc. The solver may run as a stand-alone CFD solver, where only fluid dynamics effects are studied, or it can be coupled to the solid mechanics solver to study loosely or strongly coupled fluid-structure interaction (FSI) problems.

The first day of the course includes a presentation of the general principles and applications of the solver, a step by step guide to setting up a simple CFD problem, advanced feature introduction (FSI, conjugate heat transfer) and so forth. A brief review of basic fluid mechanics and CFD concepts are also offered such that no expert knowledge of fluids is required. The second day will deal with the newly implemented features and advanced applications. Introduction to the ICFD solver in LS-DYNA (Day 1)

- General principles and supported applications
- Step by step keyword description
- Setting up a pure CFD problem for aerodynamics
 - Setting boundary conditions
 - Fluid volume mesher
 - Mesh refinement tools
 - Strong and loose FSI coupling
- Thermal coupling and conjugate heat transfer
- Computation of the heat transfer coefficient

Advanced topics and new features (Day 2)

- Advanced controlling and monitoring tools Turbulence modeling
- New models and picking the right one
 Law of the wall and boundary layer
- Non Newtonian flows
- Flow in porous media
- DEM coupling

н.

New postprocessing tools in LS-PrePost





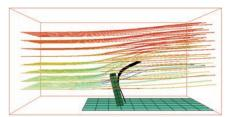
Typ: Seminar Duration: 2 days Fee: 1,200 Euro (600 Euro per day, can be booked separately) Lecturer: Iñaki Çaldichoury, LST LLC Dates: 29 April 30 September

Online booking: www.dynamore.de/en/ c2151d Compact webinar: www.dynamore.de/en/ c2125-com



CESE – COMPRESSIBLE FLUID SOLVER IN LS-DYNA

Compressibility effects in fluid mechanics are typically considered significant if the Mach number of the flow exceeds 0.3 or if the fluid undergoes very large pressure changes. The most distinct phenomenon associated with high speed flows is the existence of shock waves or non-isentropic solutions

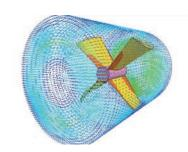


The new compressible flow solver CESE in LS-DYNA is based on a novel numerical framework originally proposed by Dr. Chang of the NASA Glenn Research Center. The method exhibits many non-traditional features, including a unified treatment of space and time, the introduction of a conservation element (CE) and a solution element (SE), and a novel shock capturing strategy without using a Riemann solver, which is able to simultaneously capture both strong shocks and small disturbances. Moreover, the spatial gradients are treated as unknowns which allows for more accurate solutions of the shock waves than normal second order schemes.

So far, this method has been used to solve many different types of flow problems, such as detonation waves, shock/acoustic wave interaction, cavitating flows, and chemical reaction flows. In LS-DYNA, it has been extended to also solve fluid-structure interaction (FSI) problems with the embedded (immersed) boundary approach or moving (fitted) mesh approach.

Contents

- Introduction н.
- **General Principles** .
- The CE/SE scheme .
- Setting up a pure CFD/CESE problem ÷.
- Setting up an FSI/CESE problem .
 - Advanced capabilities
- н. Post treatment
- Documentation



Typ: Seminar Duration: 1 day Fee: 525 Euro Lecturer: Dr. Maik Schenke, **DYNAmore** Date: 18 October

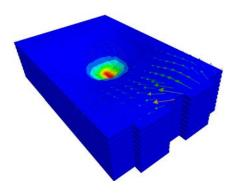
Online booking: www.dynamore.de/en/ c2152 Compact webinar: www.dynamore.de/en/ c2126-com



RESISTIVE HEATING AND BATTERY MODELING

This course is based on the Electromagnetics (EM) solver of LS-DYNA. The EM module computes the Maxwell equations and is embedded into LS-DYNA following LST LLCs one-code strategy, thereby allowing for an efficiently coupling to the solid-mechanics and the thermal solver.


The seminar presents the solver's general principles, a complete keyword description for setting up simulation models, on the one hand, to compute inductive and resistive heating problems. On the other hand, the modelling of batteries is addressed.



Thereby exploiting the Randles-circuit approach to describe the charging and discharging process as well as the accompanying heat production.

Contents

- Resistive heating solver
 - Principles
- Solid and thermal coupling
- Source terms and case studies
- Contact and Erosion
- Wire modeling
- Resistive Spot Welding (RSW)
- Physical concept and industrial background - Numerical modeling
- Battery module
- Simulation objectives
- Randle circuits
- Solid and Tshell-element models



Online booking: www.dynamore.de/en/ c2153 Compact webinar: www.dynamore.de/en/ c2127-com



Typ: Seminar Duration: 1 day Fee: 600 Euro Lecturer: Iñaki Çaldichoury, LST LLC Date: 04 October ^{U)}

^{U)} Ulm, Germany

Online booking: www.dynamore.de/en/ c2154 Compact webinar: www.dynamore.de/en/ c2128-com



ELECTROMAGNETISM IN LS-DYNA

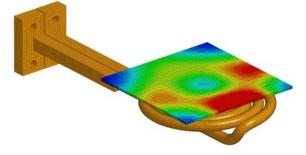
This course provides an introduction to the Electromagnetics (EM) solver in LS-DYNA. Herein, the Maxwell equations are solved in the Eddy-Current approximation, which is suitable for cases where the propagation of electromagnetic waves in air (or vacuum) can be considered as instantaneous. The solver is coupled with the solid mechanics and thermal solvers of LS-DYNA allowing the simulation and solution of applications such as magnetic metal forming, welding, bending, induced heating, resistive heating and so forth.

The course includes a presentation of the solver's general principles and applications, a complete keyword description for setting up an Eddy-Current problem, an introduction to the more advanced features (Inductive heating problems, exterior magnetic field, magnetic materials and so forth)

as well as an advanced description of the available controlling tools to ensure a safe analysis. Key electromagnetic concepts are reviewed throughout the course and a general knowledge about electromagnetics is therefore appreciated but not mandatory.

Contents

- Introduction and applications
- General principles
- Maxwell equations
- FEMSTER library
- FEM and BEM coupled system
- Setting up a EM problem step by step
- The EM timestep
- Circuits
- EM materials and equation of states
- Advanced functionalities
- Controlling and monitoring the analysis



Courtesy of Institut für Verbundwerkstoffe GmbH

■ INFORMATION DAY: MULTIPHYSICS

Typ: Information day Duration: 1/2 day Fee: free of charge Date: 08 October

Online booking: www.dynamore.de/en/ c2155 The modern term "Multiphysics" can be understood as a synonym for the solution of generally coupled problems. Following this, multiphysical applications are often classified according to the nature of their coupling in terms of a weak or strong interaction of the involved processes, methods, materials, physical fields or scales as well as combinations thereof.

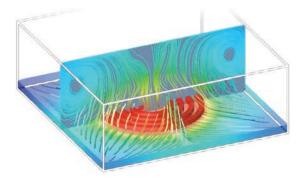
Moreover, the interacting quantities may result in either volume- or surface-coupled problems. Thus, the success of multiphysical simulations strongly depends on the coupling abilities of the underlying simulation platform. In the case of LS-DYNA, this is achieved in a unified simulation environment.

The goal of this information day is to highlight the basic difficulties with the set-up of multiphysical

simulations and to provide suitable solutions by embracing the available discretization schemes in space and time in LS-DYNA. In particular, a great variety of finite elements in a Lagrangean, Eulerian or Arbitrary-Lagrange-Eulerian formulation can be coupled with boundary elements, isogeometric elements or even meshfree methods like SPH, EFG or DEM.

Moreover, implicit as well as explicit time integration schemes are provided and can be combined depending on the strength of the coupling.

On the basis of practical examples, an overview on the current coupling abilities in LS-DYNA is given. Herein, the attention is mainly on the mutual interaction of solids and fluids with thermal and electromagnetical fields.





METHODS FOR SIMULATING SHORT DURATION EVENTS

Most applications of LS-DYNA are for complex, and often combined, physics where nonlinearities due to large deformations and material response, including failure, are the norm. Often the goal of such simulations is to provide predictions which will ultimately be used to guide product development and safety assessments.

Insights into modeling and simulation are illustrated through examples and numerous modeling 'tricks' and options are discussed. An emphasis is placed on modeling techniques, guidelines for which technique(s) to select, which techniques work well and when, and possible pitfalls in modeling choice selections. Simulation credibility is demonstrated through solution of multiple models, with associated multiple solvers, required checks of global and local energies, and mesh refinement strategies.

This two day class provides instruction on the selection and use of the LS-DYNA solvers used for analyzing blast and penetration related problems. It is intended for the LS-DYNA analysts possessing a comfortable command of the LS-DYNA keywords and options associated with typical Lagrange analyses. The training class will attempt to provide

the analyst with the additional tools and knowledge required to make appropriate modeling decisions and convey the level of confidence in predictive results.


Contents

Day 1

- Introduction to modeling & simulation
 verification & validation
- Explicit & implicit choosing an appropriate time integrator
- 3d Multi-Material Arbitrary Lagrangian Eulerian (MM-ALE)
- Id and 2d-axisymmetric MM-ALE with mapping and adaptivity

Day 2

- Contact which type to use, when, and why
- Fluid Structure Interaction
- Smoothed Particle Hydrodynamics (SPH)
- Stress initialization or preloads



Typ: Seminar Duration: 2 days Fee: 1,200,- Euro Lecturers: Paul Du Bois, Consultant; Dr. Len Schwer, Schwer Engineering & Consulting Services Date:

07 October

Online booking: www.dynamore.de/en/ c2156

BLAST MODELING WITH LS-DYNA

Blast events form a class of simulation environments well suited to the solution capabilities of LS-DYNA. LS-DYNA is unique in offering the analyst the choice of Lagrange, Eulerian (ALE) and Simple Engineering solvers, and combinations of these solvers, for simulating high energy events such as blast loading. In addition to air blast, the traditional focus of blast modeling, buried explosive charges have recently become important in the design of troop transportation.

This class focuses on the application of LS-DYNA for the simulation of high energy events. The analysis methods, and modeling, are illustrated through case studies. An emphasis is placed on modeling techniques: guidelines for which technique(s) to select, insights into which techniques work well and when, and possible pitfalls in modeling choice selections. Sufficient mathematical theory is presented for each technique to provide the typical user with adequate knowledge to confidently apply the appropriate analysis technique. However, this training class is not a substitute for the in-depth treatments presented in the associated LS-DYNA training class, i.e. "ALE/Eulerian & Fluid Structure Interaction."



Mach Stem Formation Bild mit freundlicher Genehmigung: Schwer Engineering & Consulting Services

Тур:

Seminar Duration:

2 days Fee:

1,200,- Euro Lecturers: Paul Du Bois, Consultant; Dr. Len Schwer, Schwer Engineering & Consulting Services Date: 11 October

Online booking: www.dynamore.de/en/ c2157




Typ: Seminar Duration: 2 days Fee: 1,200,- Euro Lecturers: Paul Du Bois, Consultant; Dr. Len Schwer, Schwer Engineering & Consulting Services Date: 13 October

Online booking: www.dynamore.de/en/ c2158

PENETRATION MODELING WITH LS-DYNA


Penetration events form a class of simulation environments well suited to the solution capabilities of LS-DYNA. LS-DYNA is unique in offering the analyst the choice of Lagrange, Eulerian (ALE) and Meshfree Methods, and combinations of these methods, for simulating high energy events such as penetration and perforation. In addition to high energy, these events are typically associated with large deformations, damage, and failure both on the material and structural level. During the past decade successful modeling of such damage and failure has moved steadily from a "Black Art" to a widely accepted engineering practice.

This class focuses on the application of LS-DYNA for the simulation of high energy events. The analysis



methods, and modeling, are illustrated through case studies. An emphasis is placed on modeling techniques: guidelines for which technique(s) to select, insights into which techniques work well and when, and possible pitfalls in modeling choice selections.

Sufficient mathematical theory is presented for each technique, especially meshfree methods, to provide the typical user with adequate knowledge to confidently apply the appropriate analysis technique. However, this training class is not a substitute for the in-depth treatments presented in the associated LS-DYNA training classes, i.e. "ALE/ Eulerian & Fluid Structure Interaction" and "Mesh-Free Methods (SPH-EFG)", respectively.



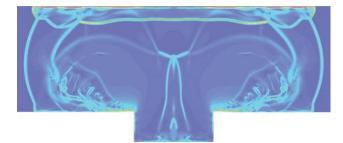
Courtesy of French-German Research Institute of Saint-Louis (ISL)

EXPLOSIVES MODELING FOR ENGINEERS

This class focuses on the application of LS-DYNA to modeling explosives. LS-DYNA simulations involving explosives can be modeled on several engineering levels from simple application of equivalent pressure histories via *LOAD_BLAST_ENHANCED, explicit inclusion of explosive charges using Equations-of-State and detonation via *INITIAL_DETONATION, and detonation of explosive due to impact using *EOS_IGNITION_AND_GROWTH_OF_REACTION_IN_HE. The analyst selects the appropriate degree of model sophistication to satisfy the intended use of the model results.

The modeling methods are illustrated through case studies with sufficient mathematical theory to provide the user with adequate knowledge to then confidently apply the appropriate modeling method.

This training class is intended for the LS-DYNA analyst possessing a comfortable command of the LS-DYNA keywords and options associated with typical Lagrange and Multi-Material Arbitrary Lagrange Eulerian (MM-ALE) analyses.



Courtesy of Rheinmetall Landsysteme GmbH



^{U)} Ulm, Germany

Online booking: www.dynamore.de/en/ c2159



LS-OPT - OPTIMIZATION AND ROBUSTNESS

LS-OPT is an independent comprehensive, optimization program which is designed and developed by LST LLC. It is ideal for solving strongly nonlinear optimization problems and is thus highly suitable for the usage in combination with LS-DYNA. However, LS-OPT can also be combined with any other solver, which offers the possibility to also solve multi-disciplinary problems.

LS-OPT is based on very effective response surface methods and also offers other genetic algorithms. Moreover, the program includes stochastic methods to assess the robustness of FE models and to illustrate dependencies between optimization variables and objective functions. The definition of the optimization problem is supported with the aid of a comfortable graphical user interface.

The aim of this course is to give participants a comprehensive overview of the practical application of stochastic methods and robustness analysis using LS-OPT. Additionally, basic knowledge of statistics and probability will be given and the methods implemented in LS-OPT will be discussed.

Robust Design (1 day)

Introduction and Optimization (2 days)

The seminar gives an introduction to the program LS-OPT. General theoretical aspects of the Response Surface Method are presented and the possibilities of applying this method in LS-OPT are explained. In particular, the application of LS-OPT in combination with nonlinear FE solvers will be discussed in more detail. Seminar participants will be given the chance to implement their newly-acquired knowledge with the aid of hands-on workshop examples.

Content

- Overview of optimization methods for strongly nonlinear problems
- Formulation of an optimization problem (objective function, constraints, design variables, etc.)
- DOE (Design of Experiments)
- Theory of the Response Surface Method (RSM)
- Interpretation of approximation errors of metamodels
- Multidisciplinary Optimization (MDO)
- Sensitivity analysis (ANOVA, Sobol)
- Parameter Identification
- Multi-objective Optimization (MOO, Pareto frontiers)
- LS-OPT graphical user interface
- Visualization of optimization results in LS-OPT
- Application examples



Methods for stochastic analysis to judge the robustness of FE models as well as influences of design variables on responses have been implemented in LS-OPT. These features allow answering questions such as:

- What is the probability of a specific failure limit being exceeded?
- Is my solution robust or does a minor variation of my input variables lead to a completely different result?
- Is the dependence between input variables and the response (solution) chaotic or predictable?
- Is there a correlation between variables and responses or between responses and responses?

To attend the module "Robust Design", prior attendance at the module "Introduction and Optimization" is recommended. Тур:

Seminar Duration:

3 days

Fee:

1,575 Euro (525 Euro per day,

can be booked

separately) Lecturers:

Charlotte Keisser, Katharina Liebold, both DYNAmore

Dates:

13 April

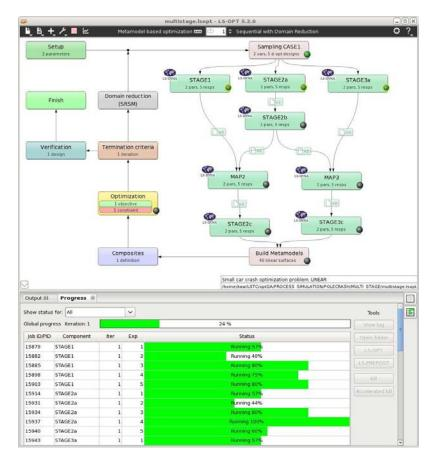
22 June ^{v)}

- 14 September
- 29 November Tu)

^{Tu)} Turin, Italy ^{V)} Versailles, France

Online booking: www.dynamore.de/en/ c2160 Compact webinars: Optimization: www.dynamore.de/en/ c2129-com Robustness: www.dynamore.de/en/ c2130-com







Typ: Seminar Duration: 1 day Fee: 600 Euro Lecturer: Dr. Stefan Schwarz, Dr. Ing. h.c. F. Porsche AG Date: 21 May


Online booking: www.dynamore.de/en/ c2161 Compact webinar: www.dynamore.de/en/ c2131-com



BASICS OF INDUSTRIAL STRUCTURAL OPTIMIZATION

The aim of this class is to provide interested users of optimization software with background information on optimization strategies and the associated algorithms.

There are many different terms for the available methods in the field of optimization, e. g. topology, topography and topometry optimization, which are often hard to categorize for the user. These methods are usually applied in combination with linear finite element analyses. For the optimization of nonlinear systems, special gradient-based



Courtesy of Hyundai Motor Company

methods (numerical/analytical), response surface methods, or genetic and stochastic search methods are frequently applied.

The aim of this class is to discuss the capabilities and limits of these methods such that the participants learn how to distinguish between the different structural optimization techniques. How the methods work as well as their practical application will be illustrated with examples particularly from the automotive industry.

Content

- Introduction to the basics of mathematical optimization
- Classification and explanation of different methods
- Selection of the right method based on the application
- Capabilities and limititations of the different methods
- Effectivity analysis of the algorithms
- Pros and cons of the methods
- Correct definition of an optimization problem
- Interpretation of results

STRUCTURAL OPTIMIZATION WITH GENESIS

Typ: Seminar Duration: 2 days Fee: 1,050 Euro Lecturers: VR&D and DYNAmore staff member Date: 26 July

Online booking: www.dynamore.de/en/ c2162d GENESIS is an integrated FE analysis and optimization software program from Vanderplaats R&D. Among other things, GENESIS can be used to carry out comprehensive linear static structural analyses, perform time and frequency dynamic analyses, determine normal modes and natural oscillations as well as calculate heat transfer problems and composite structures. GENESIS enables conceptual designs of shape, form and material to be optimized providing the user with highly-efficient methods for topology, topometry, topography, sizing and shape optimization.

The implemented optimization strategies (DOT, BIGDOT) and the close interaction of FE analysis with the optimization algorithms allow the identification of an optimal design both efficiently and reliably. This is also the case for complex problems, generally requiring only a few FE analyses. The execution and analysis of an optimization is fully graphically supported by Design Studio for GENESIS.



Corvette Daytona Prototype – Designed and built: Pratt & Miller / Courtesy of Vanderplaats Research and Development, Inc.

The seminar gives an introduction to the GENESIS program and to the graphical user interface Design Studio for GENESIS. The various optimization concepts (topology, topometry, topography, sizing and form optimization) as well as areas of application are presented and discussed. Selected problems are also solved by participants using GENESIS during the seminar.

Content

- Introduction to topology, topometry, topography, sizing and form optimization
- Pre- and postprocessing with Design Studio for GENESIS
- Visualization of results using Design Studio for GENESIS
- Optimization, taking manufacturing constraints into account
- Optimization of natural structural oscillations/ vibrations (with mode tracking)
- Application examples





INFORMATION DAY: OPTIMIZATION/DOE/ROBUSTNESS

On this information day, several presentations will be given on examples of use as well as on solution strategies addressing optimization problems, sensitivity studies, design studies with meta-models or robustness and reliability investigations. Moreover, new developments in our software products LS-OPT and GENESIS will be illustrated as well as planned future developments are discussed.

With the aid of specific examples, new applications will be presented that demonstrate the practical usability of our software solutions. This stimulates participants to consider areas of application where LS-OPT or GENESIS can be effectively implemented as optimization software.

The optimization program LS-OPT

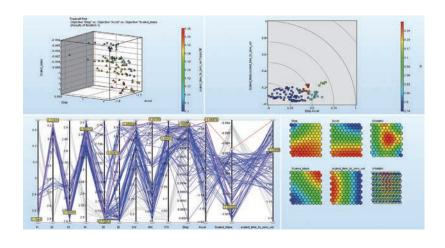
- is ideally suited for solving strongly nonlinear optimization problems and can thus be optimally combined with LS-DYNA,
- functions on the basis of the highly efficient Response Surface Method,
- contains stochastic methods for assessing the robustness of FE models and for determining dependencies between disturbance variables and system answers,
- enables significant and insignificant variables to be identified (variable screening, sensitivity analyses),
- can simultaneously combine several FE applications of different analysis types with different definitions of variables (multidisciplinary optimization (MDO)),
- is based on a clearly-arranged graphical user interface which enables optimization problems to be defined in a very simple way.

GENESIS of Vanderplaats R&D

- is a fully-integrated FE analysis and optimization software program,
- enables conceptual designs of shape, form and material to be optimized by providing the user with highly-efficient methods for topology, topometry, topography, sizing and shape optimization
- is ideally suited to optimize linear problems with a large number of design variables (>1 million),
- has an intuitively operated graphical user interface,
- is almost 100% compatible with Nastran.

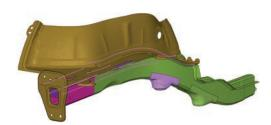
Typ: Information day Duration: 1/2 day Fee: free of charge Date: 07 July

Online booking: www.dynamore.de/en/ c2163



■ INFORMATION DAY: OPTIMIZATION WITH ANSA, LS-OPT AND META

The current versions of LS-OPT and ANSA support simple coupling between ANSA and LS-OPT. For example, ANSA offers excellent possibilities to realize parameterized changes of FE meshes by means of morphing technologies. The control parameters for morphing are passed to LS-OPT, where they are controlled and modified. Thus, form optimizations or robustness analyses taking into account geometrical changes can be realized straightforward. Following this, any desired optimization variable can be defined in the FE input files in ANSA and can be passed to the optimization process in LS-OPT.



Courtesy of Audi AG

Moreover, the META postprocessor from BETA CAE Systems can be used to extract simulation results, which can then be automatically imported by LS-OPT as history or response quantities. This is of particular interest, if FE solvers other than LS-DYNA are to be used for optimization.

This information day shows how ANSA and META can be used in combination with LS-OPT to realize optimization and stochastic analyses. Examples from industrial practice will also be presented.

Content

- Short introduction to the morphing technologies of ANSA, Live demo with examples
- Application of the task manager in ANSA for the optimization
- Definition of design variables in ANSA
- Interface in LS-OPT for ANSA
- Use of META for simulation data extraction for LS-OPT
- Practical examples

In collaboration with



Information day Duration: 1/2 day Fee:

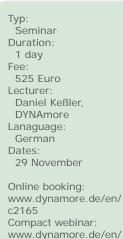
free of charge Date:

10 March

Tvp:

Online booking: www.dynamore.de/en/ c2164

INTRODUCTION TO PRIMER FOR LS-DYNA



c2132-com

Тур:

Fee

Venue:

Date:

c2166

27 April

c2133-com

Seminar

Duration:

2 days,

separately

1,050 Euro

Echterdingen

Online booking:

Compact webinar:

can be booked

Stuttgart/Leinfelden-

www.dynamore.de/en/

www.dynamore.de/en/

The PRIMER preprocessor provided by our partner Arup is a high-performance solution to process and control LS-DYNA models. In addition to the range of features usually offered by a preprocessor, PRIMER can be used to adjust very specific LS-DYNA settings, such as all available contact options, special joints, and highly complex material models.

PRIMER has been specially and exclusively designed for LS-DYNA as a FE solver. In many cases, PRIMER is also applied to check LS-DYNA models for errors or to remove redundant entries that may cause problems. In addition, the program offers a range of special properties to model occupant safety simulations, such as dummy positioning, seat adjustment, seatbelt fitting, or airbag folding.





Participants of this seminar will learn the practical use of PRIMER. All important functions are described and demonstrated with the aid of workshop examples such that everybody will enhance their capabilities in the safe operation for different areas of application.

In collaboration with $\begin{tabular}{c} ARUP \\ \end{tabular}$

ANSA/LS-OPT/META

The two-day seminar is suitable for engineers who are interested in using LS-DYNA in connection with the preprocessor ANSA and the postprocessor METApost.

Besides its excellent meshing capabilities, ANSA offers an extensive interface to LS-DYNA. Speakers from LASSO and DYNAmore will give participants an insight into the entire simulation process chain using ANSA - LS-DYNA - METApost.



Courtesy of BETA CAE Systems

Content 1st day: ANSA preprocessing

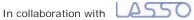
- Which problems can be solved with LS-DYNA?
- How is a LS-DYNA input deck generated with ANSA?
- Which element types are available in LS-DYNA, how are they defined in ANSA?
- How are different contact options adjusted in ANSA, what do these options mean?
- How can a material model be specified?

Content 2nd day: METApost postprocessing Introduction to the LS-DYNA interface

- of METApost:
- 3-d result evaluation and
- x-y plots with METApost - Exercises
- Interpretation of results
- Important plausibility checks Result evaluation with practical
 - crash-examples

Please note:

The seminars ANSA and METApost can be booked independently and will held on on request. Please contact us.





SUPPORT DAY: LS-DYNA

At the support days you are invited to come to our office in Stuttgart-Vaihingen bringing along the output of your LS-DYNA simulation as well as your input decks. It has been proven that a direct consultation with you at the screen is the easiest way to answer your questions. Together with you,



Courtesy of Knorr-Bremse Systeme für Schienenfahrzeuge GmbH

our experienced employees of DYNAmore will directly attempt to optimize your input decks or to solve problems in your simulation. Also very often, the questions are simply on how to model and solve a specific problem using LS-DYNA or what other modeling techniques and possibilities are offered by LS-DYNA.

Take advantage of this service, as we are certain that we can resolve many uncertainties or misunderstandings in the usage of LS-DYNA. You can simply bring along your CAD data or drawings to discuss your problem or you may also provide your data in advance. This would allow us to prepare even better for our conversation.

Please register ahead of time for the support days – ideally with a specification of the load case.

Тур:
Support day
Duration:
1/2 day
Fee:
free of charge
Dates:
15 January
19 February
07 May
02 July
17 September
15 October
19 November
03 December
Online booking:
www.dynamore.de/en/
c2167

SUPPORT DAY: OCCUPANT SAFETY

On the occasion of the occupant safety support days, you can bring your own LS-DYNA simulations or input decks to our headquarters in Stuttgart-Vaihingen. The support days will mainly focus on questions regarding the handling and analysis of dummy models. Experienced members of the DYNAmore staff will be available to discuss your specific needs and to find solutions to your problems. Questions will be dealt with on a confidential basis without any other customers being present as a matter of course.

Exemplary questions

- How can I position a model?
- How accurate are the results?
- Do I require any prestress in the model?

- Is the model for the seat or door sufficiently refined?
- What do I have to pay attention to during postprocessing?
- Have I developed a sufficiently exact model for my restraint system?

Please register ahead of time for these support days – ideally with a specification of the load case, such that we are able to prepare for your visit.



Typ: Support day Duration: 1/2 day Fee: free of charge Dates: 19 March 23 July

Online booking: www.dynamore.de/en/ c2168



The International Association for the Engineering Modelling, Analysis and Simulation Community



empowering CAE processes

SCALE IT-Solutions for CAE

+ PRODUCTS

CadMe Support meshing processes and data provision for CAD/CAE

LoCo Comprehensive simulation data management solution for CAE processes

CAVIT Integrated post data management for tests and simulation

Status.E Monitoring of requirements and project status in product development

+ IT-SERVICES

+ CONSULTING



■ INTRODUCTION TO SIMULATION DATA AND PROCESS MANAGEMENT WITH LOCO

The software system LoCo is a work environment for managing simulation data and processes. In particular, the distributed development through simulation, across locations within a company or with external development partners, is greatly supported by LoCo.

Simulation models are managed in LoCo and provided to users via a graphical user interface in a structured manner. Due to the integrated version management, any changes made by the user to the simulation models can be tracked. Socalled "History Trees" show all changes during the development process. In addition, LoCo provides an environment for the integration of arbitrary, user-specific specialized CAE processes like model/ load case construction, quality control, parameter studies, linked simulations, etc.

On the first day, the seminar provides participants the basic knowledge of how to use LoCo. In-depth knowledge in the application of LoCo is dealt with on the optional second day. The usage of the software and the realization of workflows for the daily work as a design engineer will be presented in detail.

Day 1 (base)

- Introduction to LoCo, overview
- Use of the graphical user interface
- Browser
- Grid
- Property view
- Notification console
- History trees
- Inbox
- Job status
- Menus
- Tutorials, workshop
- Setup Wizard
- Adding and editing Includes
- Definition of parameters / attributes
- Construction of runs
- Working with the history graph

Day 2 (construction)

- Modeling recommendations
- Merge and Compare
- Management of attributes
- Creating and configuring new projects
- Error analysis (Notification console)
- Parameter (DOE) studies, Optimization and robustness with LoCo and LS-OPT
- Python interface
- Representing individual processes of departments and disciplines in LoCo (depending on the group of participants)



Online booking: www.dynamore.de/en/ c2169 Compact webinar: www.dynamore.de/en/ c2134-com







LoCo graphical user interface - model processing using the example of LS-PrePost




Typ: Information day Duration: 1/2 day Fee: free of charge Date: 10 June

Online booking: www.dynamore.de/en/ c2170



INFORMATION DAY: PROCESS AUTOMATION AND SIMULATION DATA MANAGEMENT (SDM)

Today, simulation data management (SDM) is a highly relevant topic in computer-aided engineering (CAE) of vehicles. While a few years ago, the input of a vehicle model to analyze its crashworthiness consisted of only one large file. Today, such models are constructed using modules which consist of numerous separate components. Following this, the overall input file for the finite-element solver is assembled on the basis of such model components, e.g. airbags, doors, dummies, etc.



Moreover, the number of load cases that need to be investigated by simulation engineers is also constantly increasing.

Among others, the administration of these model components in a multi-user environment as well as the automated simultaneous preparation of several load cases for simulation are demanding challenges for a SDM system. The automated data flow from CAD to CAE, i.e. from the geometrical representation to meshed components, is another important subject. This also includes the demand for consistent and transparent metadata relating to the process chain CAD - Pre-SDM - assembly simulation - post processing.

Simulation data/process management can basically be divided into three sections:

- Linking CAD-CAE, i.e. batch processing to meshing/discretization of component geometries (Pre-SDM)
- Load case compilation and input (includes) data management (assembly)
- Management of simulation results (Post-SDM)

The event will be held in collaboration with partner companies. The above-mentioned topics from process automation and simulation data management will be jointly discussed.

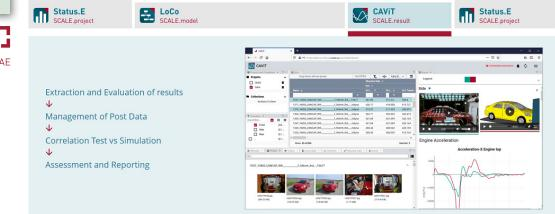
Courtesy of Audi AG

PRESENTATION OF THE NEW PRODUCT GENERATION SCALE.SDM

The central task of an SDM system is the administration and version management of simulation models including all associated modules and processes. Many different evaluation scenarios are to be initiated automatically and transmitted to existing computing resources.

Furthermore, an efficient analysis and evaluation of the result data is of great importance. Combined with automated report generation, simulation results should be reported in a targeted, standardised and time-saving manner. Very important requirements for an SDM system are consistency and transparency within the entire CAE process chain from CAD data to result evaluation. In addition, a SDM system must support collaborative work. This includes targeted authorisation management and the avoidance of conflicts or data inconsistencies when many users have access. In this webinar, the above-mentioned aspects of process automation and simulation data management will be examined. Using the SCALE.sdm system, approaches to solutions will be presented and discussed.

SCALE.sdm is an integrative software solution for continuous simulation data and process management. The modules Status.E (SCALE. project), LoCo (SCALE.model) and CAVIT (SCALE. result) combined form a powerful system solution for virtual product development.



Graphical user interface of the software solution SCALE.sdm, module LoCo



Compact webinar: www.dynamore.de/en/ sdm2101








BASIC TRAINING STAR-CCM+

STAR-CCM+ is a powerful and widely used tool for Computational Fluid Dynamics (CFD) and multiphysics simulation, including advanced capabilities like complex multiphase flow, reacting flow and electromagnetism.

This three-day introductory course provides an introduction to CFD simulation with STAR-CCM+. It includes some basics of numerical fluid mechanics, essential topics like mesh generation, typical physics models and guidelines for quality assessment, as well as a thorough introduction to the workflow inside STAR-CCM+. After the course, the participants will be familiar with the use of STAR-CCM+ and should able to tackle their own CFD problems.



Basic knowledge of engineering simulation, e.g. in structural mechanics or maybe even in CFD with other tools, is advantageous but not required. This course is meant for everyone who has not used STAR-CCM+ before, or has not used it in a long time, and / or for everyone who has little to no experience with CFD.

The course is designed to provide a lot of hands-on experience. Theory is presented in lectures, but most of the time, participants work by themselves on training examples while being guided and supported by the trainer. All hands-on examples are well documented and explained step-by-step, and the full documentation is made available to the participants.

Content

- Basics of fluid mechanics and turbulence
- Introduction to the user interface and basic concepts
- Geometry processing
- Mesh generation
- Physics modeling
- Solver run and quality assessment
- Efficient workflows and automation

Typ: Webinar Duration: 3 days Fee:

1,170 Euro

Lecturers: Daniel Grimmeisen, Marc S. Schneider, both CASCATE GmbH

Date 15 February

10 T CDI ddi y

Compact webinar: www.dynamore.de/en/ c2135-com





BATTERY SIMULATION IN STAR-CCM+

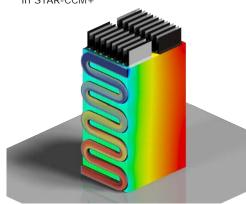
Current trends, for example in the automotive industry, generate strong growth in demand for electric motors. Lithium-ion batteries are primarily used for energy storage. This seminar will show how such batteries can be virtually designed, tested, and coupled into multiphysics simulations.

Battery Design Studio is a tool that describes lithiumion batteries digitally according to manufacturer specifications or custom specifications of material parameters. The cell chemistry is taken into account via physical models or via equivalent circuit models. A cell defined in this way can be run through a large number of tests that simulate, for example, the charge/discharge behavior, thermal behavior or cell aging. Thus, the suitability of the cell for the application desired by the user can be tested.

Once battery cells have been created in Battery Design Studio, they are imported into the STAR-CCM+ multiphysics software. There they can be arranged into a module and integrated into a power circuit. Cooling fins or cooling channels are modeled to simulate the real cooling process. Thus, spatially resolved thermal quantities and flow quantities in battery and cooling fluid can be determined. This seminar introduces the workflow for thermal battery simulation. First, a battery cell is modeled in Battery Design Studio and subjected to cell-specific tests. The cell is then imported into STAR-CCM+, assembled into a battery module and discharged. The heat released under the prescribed load is then dissipated through a cooling channel.

Content

- Introduction to Lithium-Ion Batteries
- Modeling cell chemistry in Battery Design Studio
- Battery cell testing in Battery Design Studio
- Creating battery modules in STAR-CCM+
- Thermal simulation of the battery module in STAR-CCM+



Typ: Webinar

Duration:

2 days

Fee:

780 Euro Lecturer: Daniel Grimmeisen, CASCATE GmbH Date:

16 March

Compact webinar: www.dynamore.de/en/ c2136-com



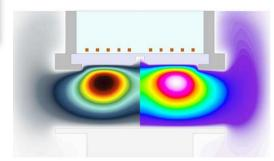




MULTIPHASE FLOW IN STAR-CCM+

STAR-CCM+ provides a large variety of models for the simulation of multiphase flows. This two-day course provides an introduction to multiphase modeling capabilities within STAR-CCM+. It covers Eulerian descriptions (including the widely used "Volume of Fluid" method), Lagrangian descriptions for moving particles, the Discrete Element Model (DEM) for particles with contact forces (e.g. for modeling granular media), fluid film modeling and several interactions between the models.

Basic knowledge in CFD and some experience with fluid simulation in STAR-CCM+ are required. This course is meant for everyone who wants to get to grips with the simulation of complex multiphase flows in STAR-CCM+.



The course is designed to provide a lot of hands-on experience. Theory is presented in lectures, but most of the time, participants work by themselves on training examples while being guided and supported by the trainer. All hands-on examples are well documented and explained step-by-step, and the full documentation is made available to the participants.

Content

- Overview of different concepts of multiphase modeling
- Eulerian multiphase models
 Volume of Fluid (VOF)
 - Multiphase segregated flow ("Full Euler")
- Lagrangian multiphase models - Lagrangian Particles
- Discrete Element Method (DEM)
- Fluid Film
- Several interactions between the models listed above, including
 - Droplet impingement
 - Film stripping
 - Resolved fluid film
 - Several types of coupling forces between particles and background flow

■ FLUID-STRUCTURE-INTERACTION IN STAR-CCM+

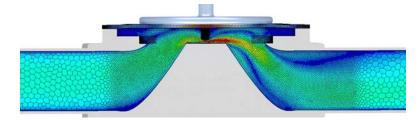
This webinar is an introduction to fluid-structure interaction analysis in STAR-CCM+. The target audience are users who have at least a basic knowledge of CFD and STAR-CCM+ and who want to become familiar with the simulation of fluid-structure interaction in STAR-CCM+.

The course starts with a short introduction to structural mechanics and the numerical methods used there. Then, we will first discuss the procedure for modeling structural mechanics problems in STAR-CCM+, as well as the selection and calibration of material models. After that, different variants of fluid-structure interaction are presented. The participants of the course learn this by means of several examples. Finally, frictionless contacts are modeled in STAR-CCM+.

The sessions will take place as webmeetings on two consecutive days, from 9 to 11 a.m. each day. They each consist of a presentation on the fundamentals of modeling as well as live practice examples. Afterwards, the participants can work independently on exercise tasks with the help of a tutorial. Another web meeting will be offered in the afternoon to clarify questions about the assignment and for debriefing. The course materials are provided to the participants completely electronically. The course language is German. The documentation is in English.

Content

- Structural mechanics (short introduction and modeling in STAR-CCM+)
 - Uni- and bidirectional fluid-structure coupling
- Frictionless contacts





Тур:

c2178



Typ: Seminar

Fee:

Date

Duration:

3 days

Lecturer:

9 March

c2137-com

1,170 Euro

Daniel Grimmeisen,

www.dynamore.de/en/

CASCATE

CASCATE GmbH

Compact webinar:



VOCATIONAL TRAININGS FOR LS-DYNA SIMULATION ENGINEERS IN VARIOUS APPLICATION AREAS

This offer gives you the chance to receive complete comprehensive instruction in your field of application. This includes training packages for certified simulation engineers in the fields of nonlinear structural mechanics (crash), occupant safety and metal forming. We would be happy to provide conceptual advice regarding comprehensive solutions for vocational trainings to become a simulation engineer using LS-DYNA. Please get in touch with us.

■ LS-DYNA FOR NONLINEAR STRUCTURAL MECHANICS (CRASH)

Professional education to become a certified simulation engineer in nonlinear structural mechanics using LS-DYNA

This package offers you an efficient option to receive comprehensive training as a nonlinear structural simulation engineer using LS-DYNA. After taking part in these seminars, you will have the necessary know-how to meet industrial requirements as a simulation engineer. On completion of all seminars within the package, you will receive a certificate declaring you a qualified LS-DYNA simulation engineer in nonlinear structural mechanics.



Seminars

- Introduction to LS-DYNA: Basics 2 days
- Introduction to LS-DYNA: Advanced Topics 1 day
- Introduction to Contact Definitions in LS-DYNA 1 day
- Joining Techniques for Crash Analysis with LS-DYNA 2 days
- Modeling Metallic Materials 2 days

Package price: 3,890 Euro

Courtesy of Dr. Ing. h.c. F. Porsche AG

LS-DYNA FOR OCCUPANT SAFETY SIMULATIONS

Professional training to become a certified simulation engineer in occupant safety simulation using LS-DYNA

With this package, you receive comprehensive training for the computational design of occupant safety systems. After attending these seminars you will have the necessary know-how to meet industrial requirements as a simulation engineer in occupant safety. On completion of all courses within the package, you will receive a certificate declaring you a qualified LS-DYNA simulation engineer in occupant safety simulation.

Seminars

- Introduction to LS-DYNA: Basics 2 days
- Introduction to Contact Definitions in S-DYNA 1 day
- Introduction to Passive Safety Simulation with LS-DYNA 2 days
- LS-DYNA Dummy and Pedestrian Impactor Modeling 1 day
- CPM for Airbag Modeling 1 day

Package price: 3,400 Euro



Courtesy of Daimler AG

LS-DYNA FOR METAL FORMING


Professional training to qualify for a certified simulation engineer in metal forming using LS-DYNA and eta/Dynaform

After taking part in these seminars you will be able to carry out forming simulations in an industrial environment as a simulation engineer. On completion of all seminars within the package, you receive a certificate declaring you a qualified LS-DYNA simulation engineer in forming processes.

Seminars

- Introduction to LS-DYNA: Basics 2 days
- Introduction to LS-DYNA: Advanced Topics 1 day
- Introduction to Contact Definitions in LS-DYNA 1 day
- Applied Forming Simulation with eta/Dynaform 2 days
- Metal Forming with LS-DYNA 2 days

Package price: 3,890 Euro



Courtesy of Ubeco GmbH



DYNAMORE LECTURERS



Dr. Filipe Andrade Areas of expertise: Material modeling, FE theory Academic studies: Mechanical engineering



Dr.-Ing. Tobias Erhart Software developer LS-DYNA Areas of expertise: FE theory, material modeling Academic studies: Civil engineering



Dipl.-Ing. Alexander Gromer Areas of expertise: Occupant safety, dummy models Academic studies: Mechanical engineering



Dr.-Ing. Stefan Hartmann Software developer LS-DYNA Areas of expertise: Composites, FE theory Academic studies: Civil engineering



Dr.-Ing. Dirk Freßmann Development and support THUMS Areas of expertise: Human models, FSI Academic studies: Civil engineering



Prof. Dr.-Ing. Andre Haufe Manager process simulation Areas of expertise: Material modeling, forming simulations, joining techniques Academic studies: Civil engineering



Diplôme d'Ingénieur Pierre Glay Areas of expertise: Forming and process simulations Academic studies: Mechanical engineering



Dr.-Ing. Martin Helbig Area of expertise: Material characterization Academic studies:

Civil engineering



Dr.-Ing. Tobias Graf Areas of expertise: Joining techniques, material modeling Academic studies: Civil engineering



Diplôme d'Ingénieur Charlotte Keisser Area of expertise: Optimization Academic studies: Informatics and Applied Mathematics



Prof. Dr. rer. nat. Ulrich Göhner Manager software solutions Area of expertise: Computational fluid dynamics (CFD) Academic studies: Mathematics



Daniel Grimmeisen (M.Sc) Area of expertise: Multiphysics Academic studies: Aerospace engineering





Dr. Bernd Hochholdinger CEO DYNAmore Swiss GmbH Area of expertise: Thermal forming processes Academic studies: Civil engineering

Ph.D. Anders Jonsson Areas of expertise: Linear and non-linear implicit analyses, fatigue Academic studies: Mechanical engineering





Dipl.-Ing. (FH) Daniel Kessler Support PRIMER Areas of expertise: Crash, occupant safety, seats Academic studies: Civil engineering

Dr.-Ing. Thomas Klöppel Software developer LS-DYNA Areas of expertise: Composites, FE theory Academic studies: Mathematics

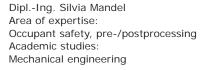


Fabian Koch M.Sc. Area of expertise: Occupant safety, dummy models Academic studies: Mechanical engineering



Area of expertise: Composites Academic studies: Aerospace engineering







Dr.-Ing. Steffen Mattern Area of expertise: Crash Academic studies: Civil engineering



Dipl-Ing. Mathias Merten Area of expertise: Forming and process simulations Academic studies: Mechanical engineering





CEO SCALE GmbH Areas of expertise: Optimization, processes, SDM Academic studies: Civil engineering

Dr.-Ing. Heiner Müllerschön



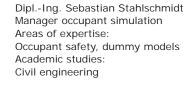


Marc S. Schneider (M.Sc) Area of expertise: Aerodynamics, multiphase flow Academic studies: Mechanical engineering



Prof. Dr.-Ing. Karl Schweizerhof Area of expertise: FE theory Academic studies: Civil engineering







Dipl.-Ing. (FH) Peter Vogel Manager deep drawing simulations Area of expertise: Forming simulations Academic studies: Mechanical engineering



Dipl.-Math. Katharina Liebold Software developer LS-OPT Area of expertise: . Optimization Academic studies: Mathematics







EXTERNE LECTURERS



Dipl.-Ing. Paul Du Bois Consultant

Lecturer of the seminars:

- Crashworthiness Simulation with LS-DYNA
- Methods for Simulating Short Duration Events Blast Modeling with LS-DYNA
- Penetration Modeling with LS-DYNA
- Explosives Modeling for Engineers



Dr.-Ing. Tobias Loose DynaWeld GmbH Lecturer of the seminar: - Introduction to Welding Simulation with LS-DYNA

- Iñaki Çaldichoury LST LLC - software developer LS-DYNA Lecturer of the seminars: Electromagnetism in LS-DYNA
- ICFD Incompressible Fluid Solver CESE Compressible Fluid Solver



Dr.-Ing. Stefan Schwarz Dr. Ing. h.c. F. Porsche AG

Lecturer of the seminar:

Basics of Industrial Structure Optimization



Dr.-Ing. Markus Feucht Daimler AG Lecturer of the seminars: Joining Techniques for Crash Analysis with LS-DYNA

Damage and Failure Modeling



Dr. Len Schwer Schwer Engineering & Consulting Services Lecturer of the seminars:

- Crashworthiness Simulation with LS-DYNA
- Methods for Simulating Short Duration Events
- Blast Modeling with LS-DYNA Penetration Modeling with LS-DYNA
- Explosives Modeling for Engineers



Dr. Wei Hu LST LLC - software developer LS-DYNA Lecturer of the seminar: Meshfree EFG, SPG and Advanced FE Methods for Structural Analyses



Prof. Mhamed Souli University of Lille Lecturer of the seminars:

- ALE and FSI in LS-DYNA
- Smoothed Particle Hydrodynamics (SPH) in LS-DYNA



Dr. Yun Huang LST LLC - software developer LS-DYNA Lecturer of the seminar: NVH, Frequency Domain Analysis and Fatigue with LS-DYNA



Dr. Cheng-Tang Wu

LST LLC - Software-Entwickler LS-DYNA Lecturer of the seminar:

Meshfree EFG, SPG and Advanced FE Methods for Structural Analyses



Prof. Dr.-Ing. Stefan Kolling Technische Hochschule Mittelhessen Lecturer of the seminar: Modeling of polymers and elastomers in LS-DYNA

ORGANIZATION

Seminar locations

Unless otherwise stated, events are held in our headquarters in Stuttgart, Germany:

Industriestr. 2, 70565 Stuttgart, Germany Tel.: +49 (0)711 - 45 96 00 - 0

Other seminar locations:

- Office Dresden
- Pohlandstraße 19, 01309 Dresden, Germany Tel.: +49 (0)351 - 31 20 02 - 0
- Office Ingolstadt
 Friedrichshofener Str. 20, 85049 Ingolstadt, Germany
 Tel.: +49 (0)841 1 29 43 24
- Office Berlin
 Stralauer Platz 34, 10243 Berlin, Germany
 Tel.: +49 (0)30 20 68 79 10
- DYNAmore Swiss GmbH Technoparkstrasse 1, 8005 Zürich, Switzerland Tel.: +41 (0)44 - 5 15 78 90
- DYNAmore Nordic AB
 Brigadgatan 5, 587 58 Linköping, Sweden
 Tel.: +46 (0)13 23 66 80
- DYNAmore Nordic AB
 Office Gothenburg
 Bror Nilssons gata 16, 417 55 Gothenburg, Sweden
 Tel.: +46 (0)31 3 01 28 60
- DYNAmore Italia S.r.I.
 Piazza Castello 139, 10122 Turin, Italy
 Tel.: +39 335 157 05 24
- DYNAmore France SAS
 21 av. de Paris, 78000 Versailles, France
 Tel.: +33 33 (0)1 39 55 81 01
- DYNAmore Corporation
 565 Metro Place South, Suite 300, 43017 Dublin, OH, USA
- 4a engineering GmbH (Partner in Austria) Industriepark 1, 8772 Traboch, Austria Tel.: +43 (0)38 42 - 4 51 06 - 6 00

Seminars on request / in-house seminars

All courses can be individually compiled. We would also be happy to consider your special requirements. For example, the contents of seminars can be adapted to your company's specific needs, or alternatively the course can be held parallel to a project selected by you. We are also pleased to give seminars on your premises. Please get in touch with us.

Seminar fees

See seminar description. All seminar fees quoted are per participant and seminar and do not include statutory value-added tax. Seminar fees are due on application and include seminar documents, drinks during breaks and lunch. In the case of individual training courses, we also take the liberty of calculating the preparation time.

Reductions

We give a 50 % reduction to members of universities and public research institutions. Students may attend the seminars free of charge if there are vacancies (please show your enrolment certificate). We charge a contribution fee of \in 50 per day.

Course times

Seminars: 9:00 - 17:00 (unless otherwise indicated). Information days: usually 13:30 - approx. 17:00.

Speakers

Seminars are only given by experienced experts.

Language

Unless otherwise stated, all seminars will be given either in German or English language on an on-demand basis at short notice. Please indicate your preferred language during registration.

Cancellation of a seminar by a participant

Up to two weeks before the start of the seminar: no charge Up to two week before the start of the seminar: 50 % Less and non-attendance: complete seminar fee Substitute participants will be accepted.

Cancellation of a seminar by the organizer

If less than four applications without reduction were received, we reserve the right to cancel a seminar. In such a case, all participants who have applied for the course will be notified at the latest one week before commencement of the seminar.

Registration

Please apply either using the registration form on page 69 or register online under www.dynamore.de or just send us an email to seminar@dynamore.de. You will be sent a registration confirmation as well as information regarding directions and hotels. Please note that all seminars and the seminar language will be confirmed separately.

Data protection and competition law declaration of consent

With your registration you allow us the use and the processing of your data for the seminar organization and for promotional purposes. You may at any time revoke these commitments. For this, please contact DYNAmore GmbH by fax, telephone or in writing.

Further information

Seminars on the Internet

You will find current information and new developments concerning LS-DYNA on our website www.dynamore.de. There, you may also find up-to-date details about our seminars, information days and webinars as well as additional or modifications to dates and further information events.

Newsletter

If you would like to be informed by email about current events and new developments in the LS-DYNA world, we would be happy to send you our "DYNAmore News". To register, please send us an email to infomail@dynamore.de.

Contact partner

Organization Carina Sieber Tel.: +49 (0)711 - 45 96 00 - 0 seminar@dynamore.de

Course Advisor Dr. Maik Schenke Tel.: +49 (0)711 - 45 96 00 - 22 maik.schenke@dynamore.de





ABOUT DYNAmore

DYNAmore GmbH – Gesellschaft für FEM-Ingenieursdienstleistungen – is one of the largest distributors of LS-DYNA simulation software worldwide. But we offer far more in the way of services: in addition to our guaranteed, expert support in all areas of application for the LS-DYNA and LS-OPT software packages, we offer FEM calculation services as well as general consulting on any questions concerning structural dynamics.

Furthermore, our fields of expertise include pilot and development projects for simulating nonlinear dynamic problems, software development for solver technologies and simulation data management as well as consulting and support for modern, massively parallel computer systems.

More than 800 customers, both in Germany and abroad and from industry and research are convinced by our expertise – they include numerous automotive manufacturers and suppliers.

DYNAmore's head office is located in Stuttgart, but we also have offices in Berlin, Braunschweig, Dresden, Langlingen, Munich und Ingolstadt and affiliate companies in Sweden, France, Italy, Switzerland and the USA.

LS-DYNA – one solution for many nonlinear problems

LS-DYNA is one of the world's leading finite element software systems for the numerical simulation of highly-complex, nonlinear dynamic processes, such as

- Crash
- Occupant safety
- Metal forming
- Impact and drop tests
- Snap-though buckling
- Penetration problems
- Fluid structure interaction
- Thermo-mechanical coupling
- Explosion

The program is intensively used in the automotive, aircraft and aerospace industries. Further areas of application include biomechanics, shipbuilding, locomotive construction, civil engineering, the defense industry and the consumer goods industry. A wide range of problems can be solved by LS-DYNA simply using standard PC.

LS-PrePost - definition and evaluation of simulations

LS-PrePost is a pre- and postprocessor which can be used to modify input decks and to visualize results computed by LS-DYNA. An intuitive graphical user interface simplifies its use. Options for handling and visualizing LS-DYNA input decks are available to help you prepare input data.

LS-OPT - optimization / robustness analysis of nonlinear systems

LS-OPT combines optimization algorithms with an optimization environment which automatically generates and analyzes variants and visualizes the obtained results. The program is designed for nonlinear problems and can include LS-DYNA as well as other solvers to enable multidisciplinary optimization. LS-OPT is not only used for optimization purposes but also for robustness analyses.

FEMZIP

This software allows to drastically reduce the storage size of simulation results, thus enabling the results to be viewed, sent and archived faster.

Validated FE models for standard load cases

FE models

In vehicle assessment, tests are carried out under comparable conditions. To successfully achieve this, accurately specified barriers and dummies are used for testing. DYNAmore develops and distributes FE models for such test pieces.

Dummy models

To compute occupant values, DYNAmore develops the following models for the automotive industry (PDB): ES-2, ES-2re, BioRID-2 and WorldSID. The portfolio is completed by models developed by the hardware dummy manufacturer Humanetics and by LST LLC.

Pedestrian safety models

We supply impactor models from various manufacturers for assessing pedestrian safety during vehicle collisions.

Barrier models

The impact on the structure of a vehicle is often due to a barrier. We supply finite element models for all standard barriers, which are developed by our partners Arup and LST LLC or within the scope of a working group by Daimler, Dr. Ing. h.c. F. Porsche, Lasso and Peng.

Human models

Besides the dummy models, there is also the option of using human models to investigate vehicle safety. The models distributed by DYNAmore are developed in Japan by Toyota.



Simulating forming processes

Metal forming in LS-DYNA

With LS-DYNA, DYNAmore provides a solution to meet high accuracy requirements in the computation of sheet metal and pipe forming. Quite a few automotive and supplier companies investigate the manufacturability and springback of a component using LS-DYNA before constructing a tool. Main applications include deepdrawing, stretch-forming, pipe bending, hydroforming and thermal deep drawing.

eta/Dynaform

An integrated pre- and postprocessor system for forming processes is combined in eta/Dynaform. In a user environment, eta/Dynaform combines mesh generation, the computation of binder forces, binder closing, deep drawing simulation, trimming processes, the computation of springback and multistep processes.

Simulation services

The staff at DYNAmore has a wealth of experience in computing nonlinear problems. We see ourselves as a suitable contact partner for:

- Nonlinear statics and dynamics
- Crash analysis
- Developing dummy models
- Component tests
- Passive safety, pedestrian safety
- Metal forming
- Implicit analyses using LS-DYNA
- Optimization, robustness analyses
- Flow simulation
- Fluid-structure interaction
- etc.

Software development

SDM and Process Integration

With our subsidiary SCALE we develop software for CAE IT infrastructure. For example, our Software LoCo offers you a good platform for collaborative engineering. Furthermore, we develop on behalf of clients, predominantly from the automotive industry, custom software solutions in the fields of simulation data management (SDM), process integration, process automation and optimization.

Development in LS-DYNA

DYNAmore is an experienced contact partner regarding the development of new features in LS-DYNA. Together with our customers, we integrate failure models into material laws, develop interfaces, create material models for foams and integrate new element technologies.

Development of DYNAtools and additional software

DYNAmore supplies a wide range of additional tools which facilitate working with LS-DYNA and LS-OPT. The tools are developed in close cooperation with the automotive manufacturers Audi, Daimler, Dr. Ing. h.c. F. Porsche and Adam Opel.

Material Competence Center

The mechanical properties of many materials that are required for simulation are unknown. Defining these precisely is typically very expensive and often involves a considerable wait.

In contrast, the experiments we select in accordance with specific requirements provide a quick and reliable basis for generating predictive material cards for polymers, metals and composite

DYNAmore at a glance

Portfolio

- Software solutions
- Method development
- Support and consulting
- Calculation service
- IT solutions for CAx process and data management
- Training courses and information events
- Conferences

Facts

- About 150 employees
- Subsidiary companies in Germany, Sweden, Italy, France, Switzerland and USA
- Offices in Ingolstadt, Dresden, Berlin, Langlingen, Braunschweig, Munich, Linköping, Gothenburg, Turin, Versailles, Zurich and Dublin/Ohio
- For five customers on-site
- Over 800 international customers from industry and research (amongst them almost all OEMs)
- Worldwide use of our dummy models
- FEM experience since the beginning of the 80s
- Active development of LS-DYNA and LS-OPT

materials.

Support – Consulting – Sales – Training Courses

Products

All products mentioned are used and further developed by DYNAmore in day-to-day project work. This enables us to provide highly practice-related advice on your tasks. According to your requirements, you receive a tailormade package comprising anything from software licensing right up to the handover of component responsibility by DYNAmore.

Support

The software you obtain from us is supported by highly experienced members of staff. You can contact each individual expert directly on the phone anytime. We also provide in-house support on request.

Test license

You can test any of our products free of charge. You then decide to rent the software, buy it or use it via a web portal. All standard platforms are supported.

Training courses

Besides offering numerous seminars on the various areas of application of LS-DYNA and LS-OPT, DYNAmore also holds other seminars concerned with pre- and postprocessing topics. All seminars can be aligned individually to company requirements and can also be held at your company premises if required.

Events

In order to promote the exchange of information, DYNAmore regularly organizes events such as user meetings, information days and webinars on a range of different subjects.



DYNAMORE AFFILIATED COMPANIES AT A GLANCE

DYNAmore Nordic AB

DYNAmore Nordic provides the state-of-the-art simulation software LS-DYNA to companies, engineers, researchers and students in the Nordic countries and Baltic states. In addition to the simulation software portfolio, the company offers expert level support, training, engineering consultancy services, simulation software development, and computer systems for LS-DYNA. DYNAmore Nordic has more than 20 years of experience and 25 employees at offices in Linköping and Gothenburg.

Managing Directors: Dr. Marcus Redhe, Dr. Daniel Hilding

More information at www.dynamore.se

DYNAmore France SAS

With DYNAmore France, the French customer base is actively established and expanded. The new offices are located near Paris, in Versailles. In addition to support and sales engineers, LS-DYNA developers are also employed in France.

Commercial Manager: Nima Edjtemai

More information at www.dynamore.eu

DYNAmore Swiss GmbH

DYNAmore Swiss was founded in 2011 as a spin-off company of ETH Zurich. The focus of the DYNAmore affiliate is to offer the most suitable models and software solutions. In addition, the company's range of services also includes consulting, job order calculation as well as conception and support of software solutions in the field of forming simulation.

Business Manager: Dr. Bernd Hochholdinger

More information at www.dynamore.ch

DYNAmore Italia S.r.I.

Since its foundation in 2013, DYNAmore Italia is the contact south of the Alps for technical support in the numerical solution of nonlinear mechanical problems. The main focus is on the sale and support of LS-DYNA and LS-OPT as well as engineering services for numerical analyses and the integration of the simulation software in CAE environments.

Business Manager: Salvatore Scalera

More information at www.dynamore.it

DYNAmore Corporation

Since September 2017, DYNAmore is also represented in the USA. In the new office in Dublin, Ohio, we support our customers in all questions concerning LS-DYNA.

Managers: Alexander Gromer, Dr. Nils Karajan

More information at www.dynamore.com

SCALE GmbH

SCALE provides software solutions and IT services for process and data management in the automotive industry and other sectors. SCALE's portfolio encompasses LoCo, CAViT and Status.E for simulation data, process and requirements management, as well as IT services for bespoke software solutions upon request.

Managing Directors: Dr. Heiner Müllerschön, Uli Franz More information at www.scale.eu

wore information at www.scale.et

CASCATE GmbH

CASCATE GmbH's main focus is on professional consulting for all simulation solutions, in particular complex tasks in the fields of fluid mechanics, structural mechanics and fluid-structure interaction. Managing Directors: Stefan Rudolph, Prof. Ulrich Göhner More information at www.cascate.de









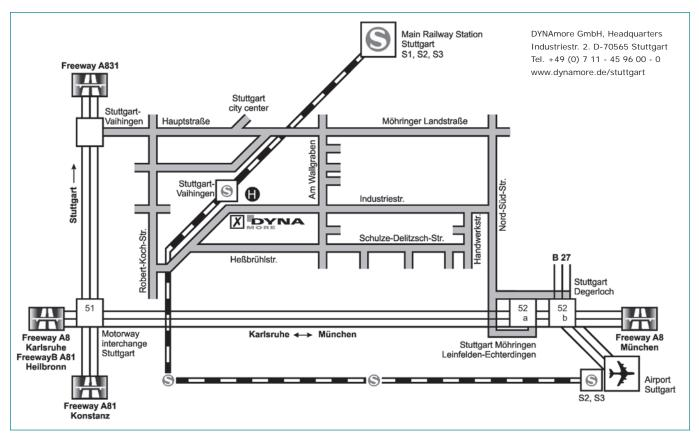








DYNAmore HEADQUARTERS



Arriving by car

From the direction of Munich

Take the freeway A8 to Stuttgart, exiting at Möhringen/Degerloch/LE-Leinfelden. Follow signposts marked Möhringen/LE-Echterdingen, Industriegebiet Vaihingen/Möhringen. The DYNAmore headquarters are located opposite the train (S-Bahn) station.

From the direction of Frankfurt/Karlsruhe/Heilbronn/Singen

Take the freeway A8 towards München (Munich), exit at Möhringen/Vaihingen/LE-Leinfelden. Follow signposts marked Industriegebiet Vaihingen/Möhringen. The DYNAmore headquarters are located opposite the tram station.

Arriving by public transport

Stuttgart Airport

Take the train (S-Bahn) "S2" in the direction of Schorndorf or the S-Bahn "S3" in the direction of Backnang and alight in either case at the stop marked Stuttgart-Vaihingen. The DYNAmore headquarters are located opposite the train station.

Stuttgart Main Railway Station

Take the train (S-Bahn) "S1" in the direction of Herrenberg or the S-Bahn "S2" or "S3" in the direction of the airport and alight at the stop marked Stuttgart-Vaihingen. The DYNAmore headquarters are located opposite the train station.

More information about the S-Bahn timetable can be found under: www.vvs.de

Imprint

Publisher DYNAmore GmbH Gesellschaft für FEM Ingenieurdienstleistungen Industriestr. 2, D-70565 Stuttgart, Germany

Tel.: +49 (0)711 - 45 96 00 - 0 Fax: +49 (0)711 - 45 96 00 - 29 E-Mail: info@dynamore.de www.dynamore.de Managing Directors Dipl.-Math. Ulrich Franz, Dr. Thomas Münz Court of registration/Seat: Stuttgart Registration Number: HRB 765839

Trademarks All product and company names are registered trademarks or brand names of the respective manufacturer. Copyright ©2021 DYNAmore GmbH. All rights reserved. The seminars are subject of alterations.

Layout WERBOS GbR Griesstr. 20, D-85567 Grafing b. M., Germany E-Mail: info@werbos.de www.werbos.de

化 carbon neutral print production | DE-350-22DH82K | www.natureOffice.com



DYNAmore Headquarters



USE OUR E-SERVICES ON THE WEB



www.dynamore.de

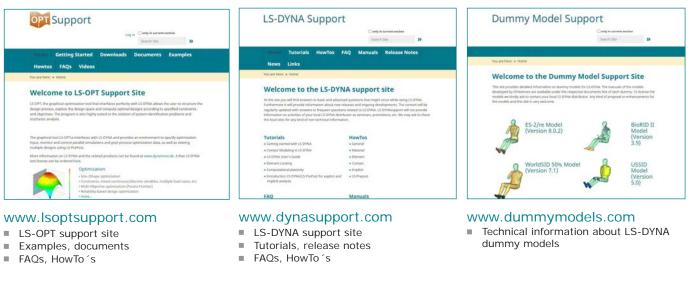
- Software products and FE models
- Software and documentation downloads
- Current information and offers
- ×. Seminar dates, booking, descriptions
- FE and IT services н.
- . Conference information
- Contact addresses

www.scale.eu

- CAE data management (SDM)
- Process integration/automation
- Optimization

www.cascate.de

- STAR-CCM+
- Simcenter н.
- Femap





www.dynalook.com

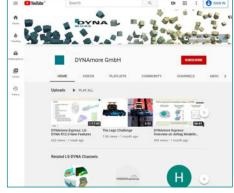
More than 2.250 technical LS-DYNA papers to download



www.dynaexamples.com

LS-DYNA Examples

- Comprehensive collection of examples of various LS-DYNA training seminars
- Images, animations, LS-DYNA input . decks



www.youtube.com/c/ **DYNAmoreGmbH**

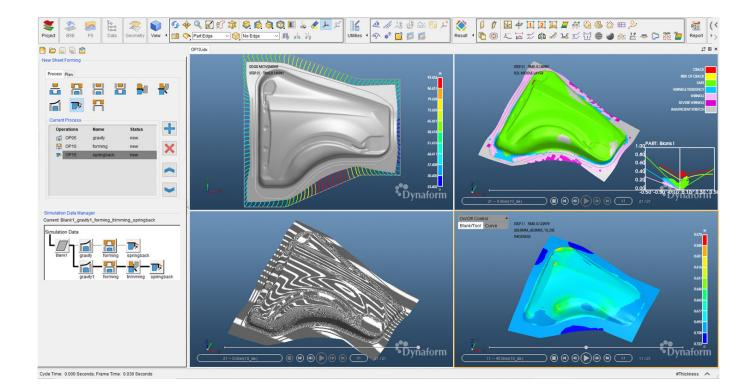
- Tutorials
- Animations







DYNAFORM 6.1 FORMING SIMULATION AT THE HIGHEST LEVEL.



Dynaform

Dynaform 6.1 combines ease of use with a multitude of automated functions that allow a fast setup of the simulation even for complex forming processes.

Dynaform is a complete simulation solution for the automotive, electrical and stamping industries as well as for tool and die making, based on LS-DYNA. It enables companies to evaluate alternative and unconventional designs and materials while reducing costs, eliminating prototype tooling and improving product performance.

In combination with the new, intuitive and user-friendly interface, Dynaform enables forming simulations at the highest level. More information at www.dynamore.de/en/dynaform







Your Theses

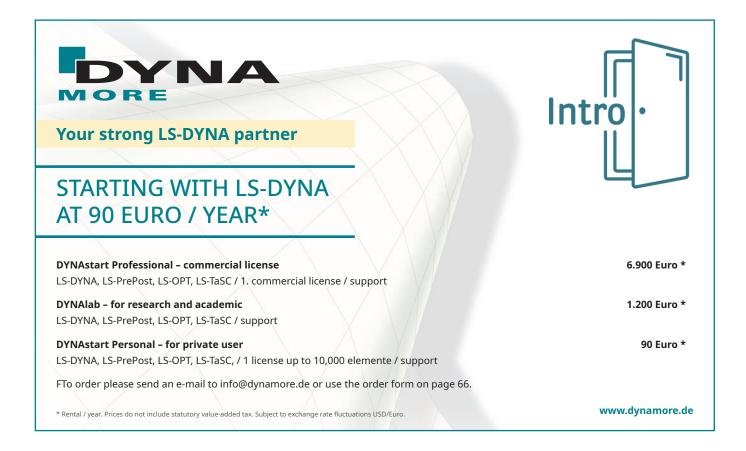
DO YOUR DIPLOMA OR MASTER THESES WITH US

In collaboration with following companies: Opel Automobile GmbH, Audi AG, Daimler AG und Dr. Ing. h.c. F. Porsche AG

We would be pleased to offer you a range of exciting topics for your diploma or master thesis related to current developments in the latest FE technologies using LS-DYNA. Especially in the field of crashworthiness simulations, LS-DYNA is one of the world's leading FE programs and used for this purpose by many leading automotive manufacturers. As a result of the close collaboration between DYNAmore GmbH and Opel Automobile GmbH, Audi AG, Daimler AG and Dr. Ing. h.c. F. Porsche AG, challenging tasks are constantly arising. Exemplary topics could address:

- Material modeling of composites, foams, plastics, layers of adhesive
- Modeling of joining techniques
- Simulation of welding processes
- Simulation of sheet metal and bulk forming processes
- Hot forming taking into account phase transitions
- Extensions for human models
- 3d skeletal muscle modeling in biomechanics
- Modeling of coupled multiphysic problems
- Fluid-structure interaction
- Particle mechanics
- Comparison of new simulation methods
- Optimization and robustness analysis with LS-OPT
- (optimization software)
- Software development for process integration

The preparation of the thesis will be in collaboration with DYNAmore GmbH and the above mentioned companies. If you are interested, please contact us by E-Mail at hr@dynamore.de. www.dynamore.de



PLEASE COMPLETE AND FAX TO FAX-NO. +49 (0)711 - 45 96 00 - 29

Address for window envelope

DYNAmore GmbH Industriestr. 2

D-70565 Stuttgart

I hereby register for the following event:

Introduction

- □ Introduction LS-DYNA
 - Optional:
 only 1st and 2nd day (basics) only 3rd day (further topics)
- □ Introduction LS-PrePost
- Introduction Nonlinear Implicit Analyses
- Introduction to Simulation Technology
- Introduction to Isogeometric Analysis
- Info: New LS-DYNA Features
- □ Info: Cloud Solutions
- Basics/Theory
- Element Types and Nonlinear Aspects User Interfaces in LS-DYNA
- Crash/Short-Term Dynamics
- Crashworthiness Simulation
- Introduction to Contact Definitions
- Contact Modeling
- Joining Techniques for Crash Analysis
- Failure of Fiber Reinforced Polymer
- Info: Drop Tests

Passive Safety

- Introduction to Passive Safety Simulation
- CPM for Airbag Modeling
- Dummy/Pedestrian Impactor Modeling
- □ Info: Certification EuroNCAP TB024

Metal Forming/Process Simulation

- Metal Forming with LS-DYNA Optional: Only 1st and 2nd day only 3rd day
- Forming Simulation with eta/Dynaform
- Hot Forming with LS-DYNA
- Welding Simulation with LS-DYNA

Date (please specify):

- Sheet Metal Forming with OpenForm
- Introduction to Draping Simulation
- Info: Welding/Heat Treatment
- Info: Forming Trends

Materials

- Material Modeling for Metals
- Damage and Failure Modeling
- Adv. Damage Modeling: Orthotropic Materials
- Parameter Identification with LS-OPT
- Modeling Polymers and Elastomers
- Short Fiber Reinforced Polymers
- Continuous Fiber Reinforced Polymers
- Concrete and Geomaterial Modeling
- Simulation of Thermoplastics
- User Materials
- Info: Composite Analysis
- Info: Material Characterizations/Measurement □ Info: Simulation of Plastics

Implicit

- Implicit Analysis
- NVH, Frequency Domain Analysis and Fatigue
- From Explicit to Implicit Simulation Models

Particle Methods

- Smoothed Particle Hydrodynamics (SPH)
- SPG Manufacturing/Material-Failure
- Introduction to EFG
- Discrete Element Method (DEM)

Multiphysics

- ALE and Fluid-Structure Interaction
- ICFD Incompressible Fluid Solver
- Optional:
 only 1st day
 only 2nd day
- CESE Compressible Fluid Solver

Resistive Heating/Battery Modeling Electromagnetism □ Info: Multiphysics

High Energy Events

- Short Duration Events
- Blast Modeling
- Penetration Modeling
- Explosives Modeling for Engineers

Optimization

- LS-OPT Optimization/Robustness Optional: 🗋 only 1st and 2nd day 🗋 only 3rd day
- Basics of Structure Optimization
- Structural Optimization GENESIS
- Info: Optimization
- □ Info: Optimization ANSA, LS-OPT, META

Pre- and Postprocessing

Introduction to PRIMER for LS-DYNA ANSA/LS-OPT/META

Support/Webinars

- Support day: LS-DYNA
- Support day: Occupant Safety
- SDM Simulation Data Management
- SDM and Process Management LoCo
- Optional:
 only 1st day only 2nd day
- Info: Process Autom./SDM

Scale.sdm

- CFD Computational Fluid Dynamics
 - Basic Training STAR-CCM+
 - Battery Simulation in STAR-CCM+
 - Multiphase Flow in STAR-CCM+

DYNA

- FSI in STAR-CCM+
- Seminar Compact webinar on-demand video seminar

I will cancel my registration if the course will be held in German language.

Sender

Company / University:	
Dept. / Institute:	
Title, first/last name:	
Street:	
ZIP code, town/city:	
Tel.:	
E-Mail:	

□ I agree that DYNAmore will send me information about LS-DYNA and upcoming events. You may, at any time, revoke your consent by contacting DYNAmore GmbH via phone or in writing.

With your registration you allow us the use and the processing of your data for seminar organization

Date, Signature:

Declaration of consent to the use of personal data

PLEASE COMPLETE AND FAX TO FAX-NO. +49 (0)711 - 45 96 00 - 29

Address for window envelope

DYNAmore GmbH Industriestr. 2

D-70565 Stuttgart

I hereby place an order for the following LS-DYNA version:

DYNAstart Professional (industry)

DYNAstart Professional is the LS-DYNA introductory package from DYNAmore. It comprises the following features:

- First license for LS-DYNA including LS-PrePost, LS-OPT, LS-TaSC
- Unlimited version with full functionality (including implicit, particle methodes and multiphysics)
- Access to latest software versions
- The program can be run under Windows/Linux
- Full technical support

Annual rental fee: 6,900 Euro *

DYNAlab (research, teaching)

- License for LS-DYNA, LS-PrePost, LS-OPT, LS-TaSC
- Unlimited version with full functionality (including implicit, particle methodes and multiphysics)
- Rent per institute / faculty
- Full technical support

Annual rental fee: 1,200 Euro *

DYNAstart Personal (private)

- License for LS-DYNA, LS-PrePost, LS-OPT, LS-TaSC
- Limited to 10,000 elements
- No composites, no MPP functionalities
- 1st month: telephone support
- 11 further months: e-mail support

Annual rental fee: 90 Euro *

Sender

Company / University:	
Dept. / Institute:	
Title, first/last name:	
Street:	
ZIP code, town/city:	
Tel.:	
E-Mail:	

I agree that DYNAmore will send me information about LS-DYNA and upcoming events. You may, at any time, revoke your consent by contacting DYNAmore GmbH via phone or in writing.

Date, Signature:

Declaration of consent to the use of personal data: With your registration you allow us the use and the processing of your data for seminar organization.



13th European LS-DYNA Conference

5-6 October 2021, Ulm, Germany

We would like to cordially invite all LS-DYNA users to the 13th European LSDYNA Conference on October 5 and 6, 2021 in UIm, Germany. The conference is the central event in Europe for LS-DYNA with approximately 200 technical presentations, topclass keynotes and about 500 participants.

Abstract and paper submission

To submit your presentation, please send us first an abstract of about 2500 characters. To submit, please use our form or send us an email. Please note the deadline for submissions is May 28, 2021.

After we have approved your abstract for the conference, you will receive the author notification with all further information. In addition, a paper is required for presentation submission. Papers will be distributed on a USB flash drive to all conference participants and will be posted on www.dynalook.com following the conference.

You will have 25 minutes for your presentation at the conference. We recommend a presentation length of 20 minutes to allow 5 minutes for questions. You can use your own templates for the presentation.



Exhibition area at the European LS-DYNA Conference 2019



Maritim hotel and conference center UIm

Exhibition and Sponsoring

As always, the accompanying exhibition is part of the conference. We are looking forward to numerous exhibitors from the hardware and software sector. There is also the opportunity to sponsor our conference. Please see our brochure for a detailed listing of our sponsorship opportunities.

Dates

Abstract submission: Author notification: Paper submission: Conference 28 May 2021 9 July 2021 3 September 2021 5-6 October 2021

Venue

The event will take place at the Congress Centrum UIm (CCU). The modern conference center is located directly at the River Danube and has several halls with the latest technology. The university city of UIm with its historic old town is located on the border with Bavaria. The city is best known for its Gothic cathedral, whose steeple is the highest in the world. But UIm is also internationally known as the birthplace of Albert Einstein.



Plenary hall at the European LS-DYNA Conference 2019



DYNAmore Gesellschaft für FEM Ingenieurdienstleistungen mbH

Germany

DYNAmore GmbH Headquarters Industriestr. 2 D-70565 Stuttgart Tel.: +49 (0)711 - 45 96 00 - 0 Fax: +49 (0)711 - 45 96 00 - 29 E-Mail: info@dynamore.de www.dynamore.de

Subsidiaries

Sweden

DYNAmore Nordic AB Headquarters Brigadgatan 5 S-587 58 Linköping Tel.: +46 (0)13 - 23 66 80 Fax: +46 (0)13 - 21 41 04 E-Mail: info@dynamore.se www.dynamore.se

DYNAmore Nordic AB Office Gothenburg Bror Nilssons gata 16 S-417 55 Gothenburg Tel.: +46 (0)31 - 3 01 28 60 DYNAmore GmbH Office North Im Balken 1 D-29364 Langlingen Tel.: +49 (0)50 82 - 9 14 00 - 50 Fax: +49 (0)50 82 - 9 14 00 - 49

DYNAmore GmbH Office Ingolstadt Friedrichshofener Str. 20 D-85049 Ingolstadt Tel.: +49 (0)841 - 1 29 43 24 Fax: +49 (0)841 - 12 60 48 - 38

DYNAmore GmbH Office Berlin Stralauer Platz 34 D-10243 Berlin Tel.: +49 (0)30 - 20 68 79 10 Fax: +49 (0)30 - 20 07 83 82

Switzerland

DYNAmore Swiss GmbH Technoparkstr. 1 CH-8005 Zürich Tel.: +41 (0)44 - 5 15 78 90 Fax: +41 (0)44 - 5 15 78 99 E-Mail: info@dynamore.ch www.dynamore.ch

Italy

DYNAmore Italia S.r.I. Piazza Castello, 139 I-10122 Turin Tel.: +39 335 157 05 24 E-Mail: info@dynamore.it www.dynamore.it DYNAmore GmbH Office Braunschweig Altewiekring 20A D-38102 Braunschweig Tel.: +49 (0)531 - 20 97 94 20 Mobile: +49 (0)170 - 761 08 48

DYNAmore GmbH Office Dresden Pohlandstr. 19 D-01309 Dresden Tel.: +49 (0)351 - 31 20 02 - 0 Fax: +49 (0)351 - 31 20 02 - 29

DYNAmore Material Competence Center MCC Kolumbusstraße 47 D-70771 Leinfelden-Echterdingen Tel.: +49 (0)711 - 45 96 00 - 17 E-Mail: mcc@dynamore.de

France

DYNAmore France SAS 21 av. de Paris F-78000 Versailles Tel.: +33 (0)1 - 39 55 81 01 E-Mail: info@dynamore.eu www.dynamore.eu

USA

DYNAmore Corporation 565 Metro Place South, Suite 300 43017 Dublin, OH, USA Tel.: +1 (614) 696 3303 E-Mail: info@dynamore.com www.dynamore.com